

Thank you for your interest in the 2011 Ford F-150. Included in this brochure you'll find information about:

**CAPABILITY:** Ford F-150 has enormous capability with best-in-class payload, towing and frame strength among full-size trucks under 8,500 lbs. GVWR. F-150 is Built Ford Tough to come through with the dependability you expect in this full-size pickup.

**POWER:** 2011 F-150 features a line of four new engines, including the available EcoBoost™ with its outstanding performance and economy. F-150 has overall leadership in payload and towing, power and economy among full-size pickups under 8,500 lbs. GVWR.

**INTERIOR:** Inside an F-150, seating comfort and acoustical quality are outstanding and the ride very smooth. And there's the assurance that comes with being surrounded by a sturdy steel safety cage and protected by many standard safety features.

**PRODUCTIVITY:** Who says you have to work hard at being productive? Not someone who drives an F-150 with the driver-configurable LCD Productivity Screen. There's also Ford SYNC® available, plus the suite of smart tools in the available Ford Work Solutions<sup>TM</sup>.

#### **Dealer Information**

Find up-to-date contact information for your local Ford dealer. To visit a local dealer Web site and view a map of their location, click on one of the links below.

All-State Ford Truck Sales	1357 Gardiner Lane Louisville, KY 40213	(502) 459-0550
Town & Country Ford	6015 Preston Hwy Louisville, KY 40219	(502) 964-8131
Bill Collins Ford Lincoln Mercury	4220 Bardstown Road Louisville, KY 40218	(502) 459-9550
Downtown Ford Inc	809 South 5th Street Louisville, KY 40203	(502) 584-9731

**EXPERIENCED MT FORD TET!** Get an inside look at the benefits of Ford ownership at the My Ford owner web site. It's a one-stop spot for managing important vehicle information — 24/7, whenever you need it. It's free to register for personalized maintenance schedules, incentives and offers, and much more. You can even access your Ford Credit information and online bill payment services. Log on to www.myford.fordvehicles.com to get started.





#### **INTRODUCING THE NEW 2011 F-150**

With 4 high-tech new engines, including a revolutionary EcoBoost™ Ti-VCT, the toughest truck lineup in the class is now the most powerful and the most fuel-efficient too. It tows the most in the class – up to **11,300 LBS**.¹ It hauls the most – up to **3,060 LBS**.¹ It generates the most available power – up to **411 HP**. It gets you the most bang for your buck at the pump – up to **23 MPG HWY**.² 10 distinctive models. 3 cab configurations. 3 box lengths. Whatever you need a truck to do best, the F-150 lineup delivers. This is the future. This is the new 2011 F-150.

Class is Full-Size Pickups under 8,500 lbs. GVWR non-hybrid. Best-in-class payload and towing when properly equipped. 2EPA-estimated 17 city/23 hwy/19 combined mpg on 3.7L V6 4x2.





# EVERY POWERTRAIN BEATS THE COMPETITION.

Horsepower. Torque. Or even mpg. The numbers speak for themselves. Get **BEST-IN-CLASS 23 MPG HWY¹** with the standard 3.7L V6, **BEST-IN-CLASS 411 HP AND 434 LB.-FT. OF TORQUE** with the available 6.2L V8, or your pick of powerful combinations in between. Equipped with the **ONLY STANDARD 6-SPEED AUTOMATIC TRANSMISSION** in the class and the available new SelectShift Automatic,™ you can't go wrong. Twin-independent variable cam timing (Ti-VCT) enables precise control of the camshafts on 3 of these high-tech new engines to help deliver better fuel efficiency along with more power. And every one is engineered to meet Built Ford Tough® standards for **LONG-LASTING DURABILITY**. Proven over millions of miles of harsh real-world and laboratory testing, they've got what it takes to power the new F-150.

#### **NEW 3.7L Ti-VCT 4-VALVE V6 FFV**

It's the most fuel-efficient engine in the class, and it delivers the most horsepower along with torque no other standard V6 can beat. Piston cooling jets inside this engine spray oil directly on the underside of the pistons to help keep them cool under extreme operating conditions. As a Flex Fuel Vehicle (FFV) engine, the 3.7L can run on E85, gasoline or any combination of the two.

17 city/23 hwy/19 combined mpg<sup>2</sup>

#### **NEW 5.0L Ti-VCT 4-VALVE V8 FFV**

It's the most fuel-efficient of any comparable<sup>3</sup> V8 engine and it delivers the most horsepower, torque and capability. The intake camshaft on this engine is specifically designed to help achieve its low-end torque. It also features cast exhaust manifolds and a unique engine oil cooler for heavy-duty use and durability.

15 city/21 hwy/17 combined mpg<sup>2</sup>

#### **NEW 6.2L 2-VALVE V8**

This free-breathing Ford-built beast delivers the most horsepower and torque available on any engine in the class. Baja-tested by the Ford Special Vehicle Team (SVT) and already proven in the 2011 Super Duty,<sup>®</sup> it boasts a cast-iron engine block with 4-bolt main bearing caps and 2 additional cross bolts for extreme durability. Using 2 spark plugs per cylinder helps improve efficiency and increase engine torque.

13 city/18 hwy/14 combined mpg<sup>2</sup>

#### NEW 3.5L ECOBOOST Ti-VCT

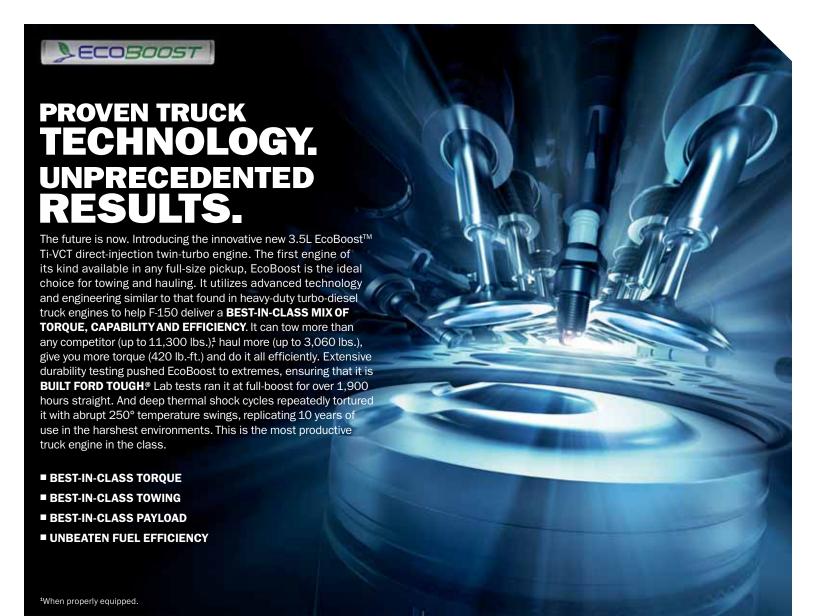
This innovative new engine delivers the highest max. towing and payload capabilities in the class along with fuel efficiency no competitor can beat. Twin turbochargers combine with high-pressure direct injection for a remarkably balanced performance. Read on to see how EcoBoost is advancing the future of truck.

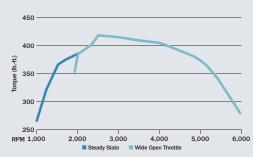
16 city/22 hwy/18 combined mpg<sup>2</sup>















**TWIN TURBOCHARGERS** create exceptional power by recycling exhaust gas through turbines – spinning up to 205,000 rpm – to pressurize or "boost" the air that mixes with atomized fuel in the combustion chamber. The turbo's convection cooling system works even after the engine is turned off, to help eliminate the extreme-heat issue of coking. And performance is unaffected in high-altitude environments.



HIGH-PRESSURE DIRECT INJECTION employs a precise spray pattern to disperse fuel directly into the chamber during intake, contributing to clean, fuel-efficient operation. Fuel literally atomizes with pressurized air before the spark ignites the mixture during the compression stroke. Combining the proven diesel truck engine technologies of direct injection and turbocharging in this new gasoline engine results in smooth, immediate acceleration. In any gear. At any speed.







#### **BEST PERFORMANCE**

- Best-in-class 411 hp with available 6.2L 2-Valve V8
- Best-in-class torque: 434 lb.-ft. with available 6.2L 2-Valve V8 or 420 lb.-ft. with available 3.5L EcoBoost™ Ti-VCT

#### **BEST MPG**

- Best-in-class standard 17 city/23 hwy/ 19 combined mpg¹ on 3.7L V6
- Best of any comparable<sup>2</sup> V8: 21 mpg<sup>1</sup> hwy on 5.0L V8

#### **BEST TOWING**

- Best-in-class max. towing capability: 11,300 lbs<sup>3</sup>
- Standard trailer sway control
- Available trailer brake controller, rear view camera and telescoping trailer tow mirrors

#### **BEST PAYLOAD**

- Best-in-class max. payload capability: 3,060 lbs<sup>3</sup>
- Best-in-class cargo box volume: 81.3 cu. ft.
- Class-exclusive available box side steps
- Class-exclusive available tailgate step

#### **BEST OVERALL - ECOBOOST**

- No competitor can beat 16 city/22 hwy/18 combined mpg¹
- 420 lb.-ft. of torque
- 11,300-lb. max. towing capability
- 3,060-lb. max. payload capability

<sup>1</sup>EPA-estimated non-hybrid 4x2 engine fuel economy. <sup>2</sup>Small V8 engines of 5.0L or less displacement. <sup>3</sup>Maximum capability when properly equipped. See your Ford Dealer for specific equipment and other limitations.









**TRAILER BRAKE CONTROLLER**<sup>2</sup> is a factory-integrated option that uses braking input, vehicle speed and information from the vehicle's Anti-Lock Brake System (ABS) to balance the performance of the truck brakes and electric trailer brakes.



REAR VIEW CAMERA option displays a full-color image in your auto-dimming rearview mirror or on the available Navigation System's 8-in. screen (shown). Just shift into Reverse for a wide-angle view behind the truck, complete with a distance guide. The rearview mirror display is 37.5% larger this year.



TRAILER SWAY CONTROL uses a yaw motion sensor in the ADVANCETRAC® WITH RSC® (ROLL STABILITY CONTROL™) system to detect trailer sway through the motions of the truck. AdvanceTrac can then automatically take countermeasures, such as selective wheel braking and reducing engine torque, to help you maintain control of both the truck and the trailer.³

<sup>1</sup>Maximum capability when properly equipped. See your Ford Dealer for specific equipment and other limitations. <sup>2</sup>Trailer brake controller verified to be compatible with electrically actuated drum brakes and certain electric-over-hydraulic brake systems. See your Ford Dealer for details. <sup>3</sup>Remember that even advanced technology cannot overcome the laws of physics. It's always possible to lose control of a vehicle due to inappropriate driver input for the conditions.





# HAULS THE MOST AND MAKES IT EASIER TO ACCESS.

This truck knows how to **HANDLE ANY SITUATION**. From lumber to pavers to your latest challenge, transporting even the heaviest cargo is fast and easy with F-150. You get:

- BEST-IN-CLASS MAX. PAYLOAD¹ CAPABILITY (3,060 lbs.)
- BEST-IN-CLASS CARGO BOX VOLUME (up to 81.3 cu. ft.)
- BEST AVAILABLE PICKUP BOX ACCESS (optional steps on all 3 sides)

Year after year, Ford puts practical new features on the road before anybody else to help you **GET THE MOST OUT OF EVERY DAY**. Features like the available class-exclusive tailgate step and box side steps, and the **STOWABLE BED EXTENDER** option. All ready whenever you need them. F-150 is the hardest working, most productive truck out there.





TAILGATE STEP is a classexclusive option that makes accessing the cargo box easy. Just raise the grab bar and flip down the skid-resistant step. Stows in the tailgate.



**BOX SIDE STEPS** are another class-exclusive F-150 option. There's one on each side of the box and each can handle up to 500 lbs. No hands required – you can deploy or stow them with your foot.





# CUTTING-EDGE TECHNOLOGY EASES YOUR DRIVE.

In so many ways. Take the standard electric power-assisted rack-and-pinion steering that makes **PARKING AND OTHER LOW-SPEED MANEUVERS MUCH EASIER** on you while helping F-150 achieve better fuel efficiency compared to hydraulic systems. This new steering system even counteracts the pull of a crowned road or steady crosswind and damps out steering wheel vibration from small road irregularities. Smart, voice-activated options like the ultra-capable Navigation System and our exclusive Ford SYNC® help **KEEP YOU CONNECTED, ENTERTAINED AND MORE** with your hands on the wheel and your eyes on the road.





#### **NEW 4.2-IN. LCD PRODUCTIVITY SCREEN**

displays engaging, easy-to-use menus that can help you track fuel usage, explore unique truck applications and even properly connect your trailer. Steering wheel-mounted 5-way controls enable you to keep both hands on the wheel while utilizing this available technology.



**NAVIGATION SYSTEM** features a vibrant 8-in, LCD touch screen with colorful maps that you can zoom and scroll, paired with a premium AUDIO SYSTEM FROM SONY including in-dash single-CD player. New for 2011, HD RADIO™ technology helps it deliver your favorite AM and FM channels, plus new local FM channels, in crystal-clear digital sound. This available system plays DVDs when in Park and provides nearly 10 gigs of storage space for your music and photos. It also includes an introductory 6-month subscription to SIRIUS TRAFFIC and SIRIUS TRAVEL LINK, which provides continuously updated traffic information, plus fuel prices, weather reports, movie listings, sports scores and more.





VOICE-ACTIVATED FORD SYNC is an award-winning, available system that works with your paired Bluetooth®-enabled mobile phone and your digital media player. It provides hands-free calling, plays music, and delivers Vehicle Health Reports and 911 ASSIST.™ All with the touch of a button and voice commands. SYNC with TRAFFIC, DIRECTIONS AND INFORMATION services provides turn-by-turn directions, personalized traffic alerts and more² SYNCMYRIDE.COM has the latest details. SYNC. Say the word.

**SIRIUS® SATELLITE RADIO**, available on many models, features an introductory 6-month subscription to over 130 channels including 100% commercial-free music, plus the best in sports, news, talk and entertainment, 24/7, coast-to-coast. New for 2011, you can add The Best of XM at no charge.¹

<sup>4</sup>Service available in the 48 contiguous states and DC. Some Sirius Tratfic and Sirius Travel Link features are unavailable while driving. Traffic updates available in select markets. Sirius, XM and all related marks and logos are trademarks of Sirius XM Radio, Inc. Subscriptions governed by Sirius Terms and Conditions available at sirius.com, and sold separately after complimentary trial period. <sup>2</sup>Driving while distracted can result in loss of vehicle control. Only use mobile phones and other devices, even with voice commands, when it is safe to do so. Traffic alerts and turn-byturn directions available in select markets. Standard text messaging and data rates apply.









#### COMPLETELY FLAT LOAD FLOOR on SuperCrew models – the only one available in the class. With the rear seat folded up, you've got 59.9 cu. ft. of cargo space to fill.



**NEW POWER-TILT/** TELESCOPING STEERING **COLUMN** includes a memory feature that allows 2 different drivers to store their unique settings and recall them in an instant. Standard on KING RANCH,® PLATINUM, the new LARIAT LIMITED, and Ford





**NEW 110-VOLT POWER INVERTER** is conveniently located on the back of the available flow-through center console.

**DUAL-ZONE ELECTRONIC AUTOMATIC TEMPERATURE** CONTROL, standard on LARIAT, KING RANCH, PLATINUM, LARIAT LIMITED and Ford Harley-Davidson F-150, combines with the available **HEATED AND COOLED FRONT** SEATS to help increase your comfort in all climates.





# OFF-ROAD WARRIOR, BUILT FOR ACTION.

When it's time to cut loose, you want the truck that's built to take whatever you dish out: F-150. **BUILT FORD TOUGH®** with proven underpinnings. It sits on a double-wishbone, coil-over-shock, independent front suspension with gas shock absorbers and two-stage, variable rate rear leaf springs. FX4 is off-road ready with standard **ELECTRONIC SHIFT-ON-THE-FLY 4x4**, an electronic-locking rear differential, 3 underbody **SKID PLATES** and 2 front tow hooks. A new **OFF-ROAD PACKAGE** including many of these same features is optional on XLT, LARIAT and KING RANCH® 4x4s.





CLASS-EXCLUSIVE OFF-ROAD DISPLAY in the available new LCD Productivity Screen gives you instant feedback on pitch angle, wheel direction and bank angle for more precise maneuvering over treacherous terrain.

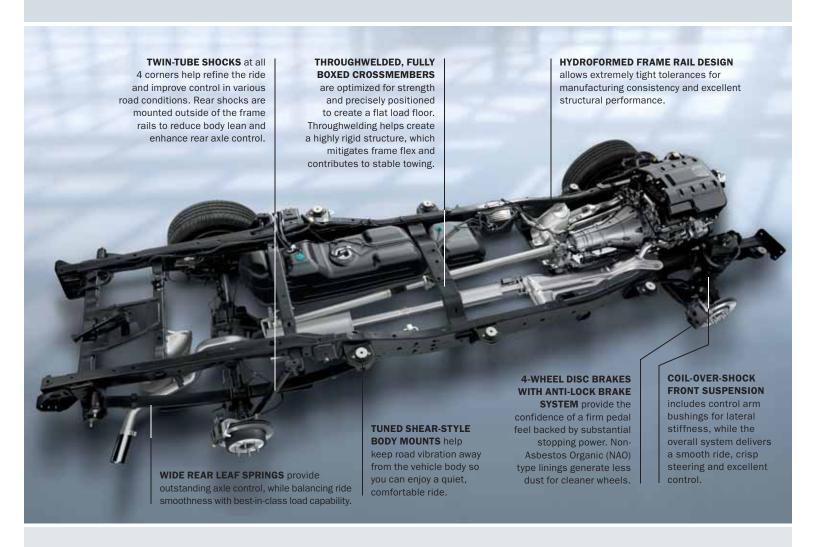


ELECTRONIC-LOCKING REAR
DIFFERENTIAL uses a true
mechanical dog-clutch mechanism
to lock both rear axle shafts together
so they turn at the same speed for
maximum traction. Standard on FX4
and SVT RAPTOR; included in the
available new Off-Road Package.





# STRONGEST BACKBONE IN THE CLASS.









#### STANDARD FEATURES

#### **MECHANICAL**

90,000-mile tune-up interval1

Easy Fuel® capless fuel filler

Electronic brakeforce distribution (EBD)

Fail-Safe Engine Cooling System

Front stabilizer bar

Gas-pressurized twin-tube shock absorbers

Hood-open assist mechanisms

Jack (2-ton)

Lightweight aluminum hood

Maintenance-free 78-amp-hr, 750-CCA battery with battery saver

Parking brake, foot-operated with hand-release

Power 4-wheel vented-disc brakes with ABS

Power rack-and-pinion steering

Spare tire with underframe winch with safety catch

Stainless steel exhaust system (major components)

Suspension - Front: long-spindle, double-wishbone

coil-over-shock; rear: leaf springs

Trailer tow with 4-pin connector

#### **INTERIOR**

Assist/grab handle for right-front passenger

Assist/grab handles at rear outboard positions (SuperCrew)

Coat hooks (2)

Display center

Dual-note horn

Front cupholders (2 deployable under center seat or in floor console, and 1 in each front-door map pocket)

Front dome or map lights

Front-door map pockets

Gauges for fuel, oil pressure and engine coolant temperature; tachometer; voltmeter; speedometer; and odometer

Glove compartment

Powerpoints in front (all models) and rear (in SuperCab and SuperCrew models)

HD Radio is a proprietary trademark of iBiquity Digital Corp.

King Ranch is a registered trademark of King Ranch, Inc.

FOX Racing Shox is a trademark of Fox Factory, Inc.

3Right-front-passenger seat only

Microlise is a registered trademark of Microlise Limited.

The Bluetooth word mark is a trademark of the Bluetooth SIG, Inc.

DEWALT is a registered trademark of The Black & Decker Corporation. Master Lock is a registered trademark of Master Lock Company LLC.

Microsoft and Windows are registered trademarks of Microsoft Corporation.

Manufactured by Ford Motor Company under license from Harley-Davidson Motor Co

Harley-Davidson, Harley, and the Bar & Shield logo are among the trademarks of H-D Michigan LLC.

<sup>1</sup>Under normal driving conditions with routine fluid and filter changes. <sup>2</sup>Always wear your safety belt and follow airbag warning label instructions.

Tilt steering column

#### **EXTERIOR**

Aerodynamic clear-lens dual-beam halogen headlamps

Cargo box lamp integrated into center high-mounted stop lamp

Cargo box tie-downs (4)

Outer door-sill scuff pads

Removable tailgate with key lock and tailgate assist

Stake-bed pockets

Stone guards, front and rear

Tow hooks (2 in front; 4x4 only)

Windshield wipers - Intermittent

#### **SAFETY & SECURITY**

3-point safety belts for all front and all rear seat positions

AdvanceTrac® with RSC® (Roll Stability Control™)

Alert chimes for headlamps-on, key-in-ignition and safety belt

Belt-Minder® front safety belt reminder

Brake/shift interlock

Front-seat side airbags<sup>2</sup>

Fuel pump inertia shutoff switch

LATCH — Lower Anchors and Tether Anchors for Children

Personal Safety System<sup>™</sup> for driver and right-front passenger includes dual-stage front airbags,2 safety belt pretensioners, safety belt energy-management retractors, safety belt usage sensors, driver's seat position sensor, crash severity sensor, restraint control module and Front-Passenger Sensing System<sup>3</sup>

Safety Canopy® System with side-curtain airbags² for all rows and rollover sensor

SecuriLock® Passive Anti-Theft System

Side-intrusion door beams

SOS Post-Crash Alert System™

Spare tire/wheel lock

Tire Pressure Monitoring System (excludes spare)

Trailer sway control



#### XL

Includes all standard features, plus:

#### **MECHANICAL**

3.7L Ti-VCT 4-valve V6 FFV engine (Regular Cab, SuperCab, and 4x2 SuperCrew 145-in. WB)

5.0L Ti-VCT 4-valve V8 FFV engine (4x4 SuperCrew and 4x2 SuperCrew 157-in. WB)

Electric power-assisted steering

Electronic 6-speed automatic transmission with tow/haul mode Electronic shift-on-the-fly (ESOF) (4x4 with 5.0L engine)

Mechanical shift-on-the-fly (MSOF) (4x4 with 3.7L engine)

17-in. Gray styled-steel wheels

P235/75R17 BSW all-terrain tires (Regular Cab and SuperCab)

P255/65R17 OWL all-season tires (SuperCrew 4x2)

P265/70R17 OWL all-terrain tires (SuperCrew 4x4)

#### **SEATING**

40/20/40 split vinyl front seat

60/40 split flip-up rear seat (SuperCab and SuperCrew; one-touch flip-up on SuperCrew)

Manual front seats

#### INTERIOR

2nd-row fixed windows (SuperCab)

AM/FM stereo with clock

Black urethane steering wheel

Black vinyl floor covering

Day/night rearview mirror

Fixed rear window with solar tint

Manual air conditioning

Manual door locks (Regular Cab and SuperCab)

Manual windows (Regular Cab and SuperCab)

Overhead console with storage bins and map lights (SuperCrew)

Passenger-side visor vanity mirror

Power door locks (SuperCrew)

Power windows with front one-touch-up/-down feature (SuperCrew)

#### **EXTERIOR**

Argent-painted front bumper with black molded upper fascia

Argent-painted rear step bumper

Black door and tailgate handles

Black grille with black bar-style insert

Black stone guards

Manual sideview mirrors (Regular Cab and SuperCab)

Perimeter alarm (SuperCrew)

Power sideview mirrors (SuperCrew)

Remote Keyless Entry System with 2 integrated keyhead transmitter remotes with panic button, and Illuminated Entry System (SuperCrew only)

New Vehicle Limited Warranty. We want your Ford F-150 ownership experience to be the best it can be. So under this warranty, your new vehicle comes with 3-year/36,000mile bumper-to-bumper coverage, 5-year/60,000-mile Powertrain Warranty coverage, 5-year/50,000-mile safety restraint coverage, and 5-year/unlimited-mile corrosion (perforation) coverage - all with no deductible. Please ask

your Ford Dealer for a copy of this limited warranty.

Roadside Assistance. Covers your vehicle for 5 years or 60,000 miles, so you have the security of knowing that help may be only a phone call away should you run out of fuel, lock yourself out of the vehicle or need towing. Your Ford Dealer can provide complete details on all of these advantages.

Ford Credit. Get the ride you want. Whether you plan to lease or finance, you'll find the choices that are right for you at Ford Credit. Ask your Ford Dealer for details or check us out at fordcredit.com.

Ford Extended Service Plan. For a purchase or lease, the Ford Extended Service Plan (ESP) gives you "Peace-of-Mind" protection designed to cover key vehicle components and protect you from the cost of unexpected repairs. Ask your dealer for a Ford ESP, the only service contract backed exclusively by Ford and honored at all Ford dealerships.

© 2011 Ford Motor Company 11F150V2WEBPDF







#### STX

Includes select XL features, plus:

#### **MECHANICAL**

3.7L Ti-VCT 4-valve V6 FFV engine

17-in. machined aluminum wheels

P255/65R17 OWL all-season tires (4x2)

P265/70R17 OWL all-terrain tires (4x4)

#### **SEATING**

40/20/40 split cloth front seat

Manual driver lumbar

#### INTERIOR

AM/FM stereo/single-CD player with clock

Accessory delay for power features

Auxiliary audio input jack

Cruise control

Customer information display with external temperature

MyKey® owner controls feature

Power door locks

Power windows with front one-touch-up/-down feature

#### **EXTERIOR**

Body-color front bumper with body-color upper fascia

Body-color grille surround with black bar-style insert

Body-color rear step bumper

Perimeter alarm

Power sideview mirrors

Remote Keyless Entry System with 2 integrated keyhead transmitter remotes with panic button, and Illuminated Entry System



#### **XLT**

Includes select STX features, plus:

#### **MECHANICAL**

3.7LTi-VCT 4-valve V6 FFV engine (Regular Cab, 4x2 SuperCab and 4x2 SuperCrew 145-in. WB)

5.0L Ti-VCT 4-valve V8 FFV engine (4x4 SuperCab, 4x4 SuperCrew and 4x2 SuperCrew 157-in. WB)

17-in. machined aluminum wheels with painted accents

P235/75R17 BSW all-terrain tires (Regular Cab and SuperCab)

P255/65R17 OWL all-season tires (SuperCrew 4x2)

P265/70R17 OWL all-terrain tires (SuperCrew 4x4)

#### INTERIOR

Autolamp

Color-coordinated carpeted floor mats

Color-coordinated carpeted flooring

Color-coordinated urethane steering wheel

Compass

Driver and passenger-side visors with covered vanity mirrors

Fade-to-off interior lighting

Fixed rear window with privacy tint

Overhead console with storage bins and map lights (SuperCab and SuperCrew)

#### **EXTERIOR**

Chrome front bumper with body-color upper fascia

Chrome grille surround with chrome bar-style insert

Chrome rear step bumper

Fog lamps



## FX2/FX4

Includes select XLT features, plus:

#### **MECHANICAL**

5.0L Ti-VCT 4-valve V8 FFV engine

SelectShift Automatic™ transmission

4x2 (FX2)

4x4 (FX4)

Electronic-locking differential rear axle (FX4)

Skid plates (FX4; front differential, transfer case and fuel tank)

Trailer Tow Package

18-in. machined aluminum wheels

P265/60R18 OWL all-season tires (FX2)

P275/65R18 OWL all-terrain tires (FX4)

#### **SEATING**

6-way power driver's seat

Manual driver and passenger lumbar

Sport cloth front bucket seats with flow-through console and floor shifter

#### **INTERIOR**

110-volt power inverter

Auto-dimming rearview mirror

Black leather-wrapped steering wheel

Black rubber off-road floor mats (FX4)

Color-coordinated carpeted floor mats (FX2)

Ford SYNC® voice-activated, in-vehicle connectivity system

Manually telescoping steering column

Message center with 4.2-in. LCD screen and trip computer

Rear-window defroster

Sirius Satellite Radio with introductory 6-month subscription

Steering wheel-mounted SYNC and audio controls

#### EXTERIOR

6-in. gray angular running boards (FX2)

Black headlamp and taillamp surrounds

Body-color door and tailgate handles

Body-color front bumper with body-color upper fascia

Body-color grille surround with gray billet-style insert

Body-color rear step bumper

Body-color sideview mirror caps

Body-color wheel-lip moldings (FX2)

SecuriCode™ keyless entry keypad

Sterling Gray wheel-lip moldings (FX4)

Insurance Services. Get Ford Motor Company quality in your auto insurance. Our program offers industry-leading benefits and competitive rates. Call 1-877-367-3847, or visit us at fordvip.com for a no-obligation quote. Insurance offered by American Road Services Company (in CA, American Road Insurance Agency), a licensed agency and subsidiary of Ford Motor Company.

Comparisons based on 2011 competitive models (class is Full-Size Pickups under 8,500 lbs. GVWR, non-hybrid), publicly available information and Ford certification data at time of release. Some features discussed may be optional. Vehicles throughout this PDF are shown with optional and aftermarket equipment. Features shown may be offered only in combination with other options or subject to additional ordering requirements or limitations. Dimensions and

capacity ratings shown may vary due to optional features and/or production variability. Following publication of the catalog, certain changes in standard equipment, options and the like, or product delays may have occurred which would not be included in these pages. Your Ford Dealer is the best source for up-to-date information. Ford Division reserves the right to change product specifications at any time without incurring obligations.







#### LARIAT

Includes select XLT features, plus:

#### **MECHANICAL**

5.0L Ti-VCT V8 FFV engine

SelectShift Automatic™ transmission

Trailer Tow Package

18-in. bright aluminum wheels

P265/60R18 OWL all-season tires (4x2)

P275/65R18 OWL all-terrain tires (4x4)

#### **SEATING**

10-way power driver and front-passenger seats

60/40 split flip-up rear seat with folding armrest (SuperCrew)

Heated driver and front-passenger seats

Leather-trimmed 40/20/40 split front seat

Memory driver's seat

#### **INTERIOR**

Auto-dimming rearview mirror

Color-coordinated carpeted floor mats

Color-coordinated leather-wrapped steering wheel

Driver and passenger-side visors with covered, illuminated

vanity mirrors

Dual-zone electronic automatic temperature control

Ford SYNC® voice-activated, in-vehicle connectivity system

Memory power-adjustable pedals

Message center with 4.2-in. LCD screen and trip computer

Power-sliding rear window with privacy tint and defrost
Sirius Satellite Radio with introductory 6-month subscription

Steering wheel-mounted SYNC and audio controls

Woodgrain interior trim accents

#### **EXTERIOR**

Body-color door and tailgate handles

Body-color sideview mirror caps

Body-color wheel-lip moldings

Chrome 2-bar grille surround with silver mesh insert

Power, heated sideview mirrors with memory, turn signal indicators, and driver's side auto-dimming feature

SecuriCode™ keyless entry keypad



#### KING RANCH®

Includes select LARIAT features, plus:

#### **MECHANICAL**

Trailer brake controller

18-in. 7-spoke aluminum wheels with painted accents and KING RANCH® logo center caps

#### **SEATING**

Chaparral perforated leather-trimmed front bucket seats
Flow-through center console with Chaparral leather-trimmed
lid and floor shifter with Chaparral leather-wrapped knob
Heated and cooled driver and front-passenger seats

#### **INTERIOR**

110-volt power inverter

Heated rear outboard seats

Audio System from Sony 6-disc in-dash CD changer

Carpeted floor mats with KING RANCH® logo

Chaparral leather-wrapped steering wheel with memory and power-tilt/telescoping column

Rear view camera

Remote Start System

Reverse Sensing System

Unique woodgrain interior trim accents

Universal garage door opener

#### **EXTERIOR**

Chrome 2-bar grille surround with Pale Adobe mesh insert

Chrome sideview mirror caps

KING RANCH® tailgate and fender badges

Pale Adobe box top and tailgate moldings

Pale Adobe front bumper with body-color upper fascia

Pale Adobe platform running boards

Pale Adobe rear bumper

Pale Adobe stone guards

Pale Adobe wheel-lip moldings

Power-folding heated sideview mirrors with memory, turn signal indicators, security approach lamps, and driver's side auto-dimming feature

Two-tone paint with Pale Adobe lower accent color



#### **PLATINUM**

Includes select LARIAT features, plus:

#### **MECHANICAL**

Trailer brake controller

20-in. polished aluminum wheels

P275/55R20 OWL all-season tires (4x2)

P275/55R20 OWL all-terrain tires (4x4)

#### **SEATING**

Flow-through center console with leather-trimmed lid and floor shifter with leather-wrapped knob

Heated and cooled driver and front-passenger seats

Heated rear outboard seats

Perforated leather-trimmed front bucket seats

#### INTERIOR

110-volt power inverter

Aluminum appliqué on center panel and console

Ambient lighting

Audio System from Sony 6-disc in-dash CD changer

Bright inserts on door-sill scuff plates

Leather-wrapped steering wheel with real wood insert,

memory and power-tilt/telescoping column Rear view camera

Remote Start System

Reverse Sensing System

Unique instrument cluster

Unique woodgrain interior trim accents

Universal garage door opener

#### **EXTERIOR**

Body-color door handles with chrome strap

Body-color front bumper with body-color upper fascia

Body-color rear bumper

Bright bodyside accent moldings

Chrome exhaust tip

Chrome front tow hooks (4x4 only)

Chrome sideview mirror caps

High-gloss black B-pillar appliqué

PLATINUM fender badge
Power-deployable running boards

Power-folding heated sideview mirrors with memory, turn signal indicators, security approach lamps, and driver's side auto-dimming feature

Rain-sensing windshield wipers

Satin-finish grille surround with chrome mesh insert

Satin-finish tailgate appliqué







#### LARIAT LIMITED

Includes select LARIAT features, plus:

#### **MECHANICAL**

6.2L 2-valve V8 gas engine

Electronic shift-on-the-fly AWD (4x4 only)

Hydraulic power-assisted steering

Sport-tuned front and rear shock absorbers

Trailer brake controller

22-in. polished forged-aluminum wheels with painted accents and unique center caps

P275/45R22 BSW all-season tires

#### **SEATING**

 $\underline{\text{Two-tone perforated leather-trimmed front bucket seats}}$ 

Flow-through center console with leather-trimmed lid and laser-engraved serialization plate, and floor shifter with leather-wrapped knob

Heated and cooled driver and front-passenger seats

Heated rear outboard seats

#### **INTERIOR**

110-volt power inverter

Ambient lighting

Bright inserts on scuff plates

Navigation System with Audio System from Sony single-CD/DVD player

Siligic-CD/ DVD pic

Remote Start System

Reverse Sensing System

Two-tone leather-wrapped steering wheel with memory and power-tilt/telescoping column

Unique front and rear carpeted floor mats

Unique instrument cluster

Unique instrument panel and door trim inserts

Universal garage door opener

#### **EXTERIOR**

Blacked-out headlamps and taillamps

Body-color door handles with chrome strap

Body-color front bumper with body-color upper fascia

Body-color rear bumper

Chrome grille surround with body-color billet-style insert

Chrome single-tip tuned exhaust

Chrome steel cargo box tie-down hooks

"LIMITED" dimensional bodyside lettering

Power-deployable running boards

Power-folding heated sideview mirrors with memory, turn signal indicators, security approach lamps, and driver's side auto-dimming feature

Power moonroof

Unique body-color front bumper lower valance

Limited production vehicle. See dealer for availability and options.



## **HARLEY-DAVIDSON™ F-150**

Includes select LARIAT features, plus:

#### **MECHANICAL**

6.2L 2-valve V8 gas engine

Electronic shift-on-the-fly AWD (4x4 only)

Hydraulic power-assisted steering

Sport-tuned front and rear shock absorbers

Trailer brake controller

22-in. polished forged-aluminum wheels with Harley's blank Bar & Shield logo on center caps

P275/45R22 BSW all-season tires

#### **SEATING**

Black and Silver Smoke two-tone perforated leather-trimmed front bucket seats; cloisonné seat back badges with Harley's blank Bar & Shield logo

Flow-through center console with Black and Silver Smoke two-tone leather-trimmed lid; cloisonné badge with HARLEY-DAVIDSON Bar & Shield logo; engine-turned insert; serialization plate; and floor shifter with leather-wrapped knob Heated and cooled driver and front-passenger seats

Heated rear outboard seats

#### **INTERIOR**

110-volt power inverter

Ambient lighting

Black leather-wrapped steering wheel with memory and power-tilt/telescoping column

Bright engine-turned inserts on door-sill scuff plates

Memory power-adjustable performance pedals

Navigation System with Audio System from Sony single-CD/DVD player

Rear view camera

Remote Start System

Reverse Sensing System

Satin-chrome finish on interior ornamentation

Unique instrument cluster

Universal garage door opener

#### **EXTERIOR**

Blacked-out headlamps and taillamps

Body-color front bumper, upper fascia and rear bumper

Chrome steel cargo box tie-down hooks

Chrome twin-tip tuned exhaust

Dynamic engine-turned bodyside and hood graphics, and "Harley-Davidson" dimensional box-side lettering

"Harley-Davidson F-150" fender and tailgate badges

Power-deployable running boards

Power-folding heated sideview mirrors with memory, turn signal indicators, security approach lamps, and driver's side auto-dimming feature

Power moonroof

Rubber bed mat with HARLEY-DAVIDSON Bar & Shield logo
Satin-chrome billet-style grille insert with body-color surround



#### **SVT RAPTOR**

Includes select XLT features, plus:

#### **MECHANICAL**

6.2L 2-valve V8 gas engine

4.10 front axle ratio

4.10 electronic-locking differential rear axle

Dual outlet muffler

Front and rear internal bypass off-road FOX Racing Shox™

Front and rear microcellular jounce bumpers

Heavy-duty front and engine skid plates

Hill Descent Control™

Hydraulic power-assisted steering

Long travel suspension with unique upper and lower control arms and tie rods

Steering rack travel/boost curve

SuperCab or SuperCrew 4x4 with 5.5-ft. box

Trailer Tow Package

Unique rear leaf springs and front coil springs

17-in. painted aluminum wheels

LT315/70R17 BSW all-terrain tires

#### **SEATING**

6-way power driver's seat

Flow-through center console with floor shifter, off-road mode and Hill Descent Control switches, and auxiliary switch pack Leather- and cloth-trimmed front bucket seats with unique seat back bolsters

#### INTERIOR

Auto-dimming rearview mirror with compass

Front and rear rubber floor mats with SVT logo

Leather-wrapped steering wheel with thumb pads, center marker, SYNC and audio controls

Message center with 4.2-in. LCD screen and trip computer
Power-sliding rear window with privacy tint and defrost
Sirius Satellite Radio with introductory 6-month subscription
Ford SYNC® voice-activated, in-vehicle connectivity system
Unique instrument panel and door trim appliqué

#### **EXTERIOR**

Air extractors in hood

Blacked-out headlamps and taillamps

Brick wall front grille

Flared front fenders with air extractors

Flared pickup box outers

Foundry finish cast-aluminum running boards

Foundry finish front and rear bumpers

Foundry finish front and rear wheel-lip moldings

Front and rear tow hooks

Integrated clearance marker lamps

SecuriCode™ keyless entry keypad





## XL & STX



17-in. Gray Styled-Steel Wheels Standard on XL




17-in. 7-Lug Gray Styled-Steel Wheels Included with Heavy-Duty Payload Package



17-in. Machined Aluminum Wheels Standard on STX



**18-in. Machined Aluminum Wheels** Included with STX Décor Package







#### **SEATING, CAB AND BOX CONFIGURATIONS**



40/20/40 split front seat Standard on XL and STX



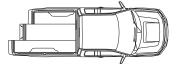
Regular Cab Available on XL and STX



SuperCab Available on XL and STX



SuperCrew Available on XL



 $\begin{array}{l} \textbf{5.5-ft./6.5-ft./8-ft. Box Size} - \text{Available on XL} \\ \textbf{6.5-ft. Box Size} - \text{Standard on STX} \end{array}$ 





#### **XL & STX OPTIONAL FEATURES**

#### XL

#### **MECHANICAL**

5.0LTi-VCT V8 FFV engine (Regular Cab, SuperCab and 4x2 SuperCrew 145-in. WB)

3.5L EcoBoost™ Ti-VCT engine (Regular Cab 145-in. WB and SuperCab; requires Max. Trailer Tow Package; includes 26-gallon fuel tank; restrictions apply)

Limited-slip differential rear axle

Trailer brake controller (requires Trailer Tow Package or Max. Trailer Tow Package; requires fog lamps when ordered with XL Décor Group)

P255/65R17 OWL all-season tires (Regular Cab and SuperCab 4x2)

P265/70R17 OWL all-terrain tires (Regular Cab and SuperCab 4x4)

#### **SEATING**

40/20/40 split cloth front seat with manual driver lumbar

#### **INTERIOR**

Color-coordinated carpet with carpeted floor mats

Cruise control (requires in-dash computer)

Full-coverage rubber floor mats (requires carpet)

#### **EXTERIOR**

4-in. Black tubular running boards (Regular Cab and SuperCab only)

Black platform running boards (SuperCrew only)

Box side steps (requires 6.5-ft. or 8-ft. box)

Factory-installed spray-in bedliner

Fog lamps (requires XL Décor Group)

Skid plates (4x4 only)

Tailgate step

#### FORD WORK SOLUTIONS™

Cable Lock by Master Lock® (replaces cargo tie-down hooks)

Crew Chief™

In-dash Windows® CE computer with touch screen (restrictions apply)

Tool Link™ (requires in-dash computer; restrictions apply)

#### **XL PACKAGES**

**Heavy-Duty Payload Package** (Regular Cab and SuperCab with 8-ft. box; restrictions apply) increases GVWR to 8,200 lbs. for improved payload and towing; 17-in. 7-lug steel wheels; LT245/75R17E BSW all-terrain tires; heavy-duty shock absorbers; upgraded springs and radiator; auxiliary transmission oil cooler; rear axle with 9.75-in. gear set and 3.73 limited-slip gear ratio

**Power Equipment Group** (standard on SuperCrew) includes power door locks with integrated keyhead transmitter remotes; power windows and mirrors; Illuminated Entry System; and perimeter alarm

Trailer Tow Package (required for towing over 5,000 lbs.) includes Class IV trailer hitch receiver, 7-pin wiring harness, upgraded radiator, auxiliary transmission oil cooler, and SelectShift Automatic™ transmission

Max. Trailer Tow Package (Regular Cab and SuperCab; restrictions apply; required for towing over 5,000 lbs.) includes Class IV trailer hitch receiver, 7-pin wiring harness, upgraded radiator, auxiliary transmission oil cooler, trailer brake controller, upgraded rear bumper, SelectShift Automatic transmission, and manual telescoping/folding trailer tow mirrors with manual glass or manual telescoping/folding trailer tow mirrors with power/heated glass, integrated turn signal indicators and security approach lamps

XL Décor Group includes chrome front and rear bumpers and front cloth 40/20/40 split seat with manual driver lumbar

XL Plus Package (n/a with in-dash computer) includes AM/FM stereo/single-CD player with clock, speed-compensated volume control and customer information display; auxiliary audio input jack; cruise control; MyKey® owner controls feature

#### STX

#### MECHANICAL

5.0L Ti-VCT V8 FFV engine

Limited-slip differential rear axle

Trailer brake controller (requires Trailer Tow Package and STX Décor Package)

#### **INTERIOR**

Color-coordinated carpet with carpeted floor mats Full-coverage rubber floor mats (requires carpet)

Sirius Satellite Radio with introductory 6-month subscription (requires 5.0L engine on 4x4)

#### **EXTERIOR**

Box side steps

Factory-installed spray-in bedliner

Tailgate step

#### **FORD WORK SOLUTIONS**

Cable Lock by Master Lock (replaces cargo tie-down hooks)

Crew Chief

In-dash Windows CE computer with touch screen (n/a with Sirius)

Tool Link (requires in-dash computer; restrictions apply)

#### **STX PACKAGES**

Communications Package (n/a with in-dash computer) includes Ford SYNC® and steering wheel-mounted SYNC/audio controls

STX Décor Package includes 18-in. machined aluminum wheels, P265/60R18 OWL all-season tires (4x2), P275/65R18 OWL all-terrain tires (4x4), 5-in. chrome running boards (SuperCab), 4-in. polished stainless steel running boards (Regular Cab), and fog lamps

Trailer Tow Package (required for towing over 5,000 lbs.) includes Class IV trailer hitch receiver, 7-pin wiring harness, upgraded radiator, auxiliary transmission oil cooler, and SelectShift Automatic transmission

	INTERIOR	COLORS
EXTERIOR COLORS	XL	STX
Oxford White		
Vermillion Red		
Dark Blue Pearl Metallic <sup>1</sup>		
Blue Flame Metallic		
Ingot Silver Metallic		
Sterling Gray Metallic		
Tuxedo Black Metallic	•	
Race Red <sup>1</sup>		•

INTERIOR: • Steel Gray

<sup>1</sup>New for 2011.

Colors are representative only. See your dealer for actual paint/trim options.

#### **EXTERIOR**





Vermillion Red



Dark Blue Pearl Metallic



Blue Flame Metallic



Ingot Silver Metallic



Sterling Gray Metallic



Tuxedo Black Metallic



Race Red

#### INTERIOR



Steel Gray Vinyl Standard on XL



Steel Gray Cloth Standard on STX; optional on XL









17-in. Machined Aluminum Wheels with Painted Accents



17-in. 7-Lug Aluminum Wheels Included with Heavy-Duty Payload Package



18-in. Machined Aluminum Wheels Included with XLT Custom Package



18-in. Chrome-Clad Aluminum Wheels Included with XLT Chrome Package



20-in. Chrome-Clad Aluminum Wheels Optional with XLT Chrome Package





#### SEATING, CAB AND BOX CONFIGURATIONS



Standard 40/20/40 split front seat



Available 40/console/40 front bucket seats



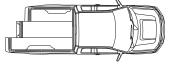
Regular Cab



SuperCab



SuperCrew



5.5-ft./6.5-ft./8-ft. Box Size





#### XLT OPTIONAL FEATURES

#### **MECHANICAL**

5.0LTi-VCT V8 FFV engine (Regular Cab, 4x2 SuperCab and 4x2 SuperCrew 145-in. WB)

3.5L EcoBoost™ Ti-VCT engine (n/a on 126-in. WB; includes 26-gallon fuel tank)

Limited-slip differential rear axle

Trailer brake controller (requires Trailer Tow Package or Max. Trailer Tow Package)

18-in. chrome-clad aluminum wheels (SuperCab and SuperCrew only; requires XLT Chrome Package)

20-in. chrome-clad aluminum wheels (SuperCab and SuperCrew only; requires XLT Chrome Package)

P255/65R17 OWL all-season tires (Regular Cab and SuperCab 4x2)

P265/70R17 OWL all-terrain tires (Regular Cab and SuperCab 4x4)

P265/60R18 OWL all-season tires (4x2 SuperCab and SuperCrew) P275/65R18 OWL all-terrain tires (4x4 SuperCab and SuperCrew)

P275/55R20 OWL all-terrain tires (SuperCab and SuperCrew 4x4; requires XLT Chrome Package)

P275/55R20 OWL all-season tires (SuperCab and SuperCrew 4x2; n/a with 3.7L engine; requires XLT Chrome Package)

LT245/75R17E BSW all-terrain tires (4x4; requires Off-Road Pkg.; n/a w/126-in. WB)

LT275/65R18C OWL all-terrain tires (4x4; requires Off-Road and XLT Chrome Packages)

#### SEATING

Cloth 40/console/40 front seats w/manual driver's lumbar (SuperCab and SuperCrew only)

#### **INTERIOR**

Black vinyl floor covering

Full-coverage rubber floor mats

Sirius Satellite Radio<sup>1</sup> (requires 5.0L or 3.5L engine with 4x4)

#### **EXTERIOR**

4-in. polished stainless steel running boards (Regular Cab only)

5-in. chrome running boards (SuperCab and SuperCrew only)

Black platform running boards (SuperCab and SuperCrew only)

Box side steps (requires 6.5-ft. or 8-ft. box)

Factory-installed spray-in bedliner

Rear view camera (requires XLT Plus Package)

SecuriCode™ keyless entry keypad

Tailgate step

Two-tone paint (n/a with XLT Custom Package or Adobe interior)

#### FORD WORK SOLUTIONS™

Cable Lock by Master Lock® (replaces cargo tie-down hooks)

In-dash Windows® CE computer with touch screen (restrictions apply)

Tool Link™ (requires in-dash computer; restrictions apply)

Heavy-Duty Payload Package (Regular Cab and SuperCab with 8-ft. box; restrictions apply) increases GVWR to 8,200 lbs. for improved payload and towing; 17-in. 7-lug aluminum wheels; LT245/75R17E BSW all-terrain tires; heavy-duty shock absorbers; upgraded springs and radiator; auxiliary transmission oil cooler; rear axle with 9.75-in. gear set and 3.73 limited-slip gear ratio

Off-Road Package (4x4 only; n/a with 3.7L V6 FFV engine) includes 3.73 electronic-locking rear axle; fuel tank, transfer case and front differential skid plates; off-road tuned front shock absorbers; and 4x4 Off-Road box decal

Trailer Tow Package (required for towing over 5,000 lbs.) includes Class IV trailer hitch receiver; 7-pin wiring harness; upgraded radiator; auxiliary transmission oil cooler; and SelectShift Automatic<sup>™</sup> transmission

Max. Trailer Tow Package (restrictions apply; required for towing over 5,000 lbs.) includes Class IV trailer hitch receiver; 7-pin wiring harness; upgraded radiator; auxiliary transmission oil cooler; trailer brake controller; upgraded rear bumper; SelectShift Automatic transmission; and manual telescoping/folding trailer tow mirrors with power, heated glass, integrated turn signal indicators and security approach lamps

XLT Chrome Package (SuperCab and SuperCrew only; n/a with Heavy-Duty Payload Package or XLT Custom Package) includes chrome billet-style grille, chrome front tow hooks (4x4), 18-in. chromeclad aluminum wheels, P265/60R18 OWL all-season tires (4x2), P275/65R18 OWL all-terrain tires (4x4), chrome door handles with black bezels, 5-in. chrome running boards, and chrome exhaust tip

XLT Convenience Package (n/a with in-dash computer) includes power, heated sideview mirrors with turn signal indicators and driver's side auto-dimming feature; auto-dimming rearview mirror; 6-way power driver's seat (SuperCab and SuperCrew only); power-adjustable pedals; Ford SYNC®; upgraded gauge cluster with 4.2-in. LCD screen; and leather-wrapped steering wheel with 5-way steering wheel-mounted controls

XLT In-Dash Computer Convenience Package (n/a with XLT Convenience Package) includes power, heated sideview mirrors with integrated turn signal indicators and driver's side auto-dimming feature; auto-dimming rearview mirror; 6-way power driver's seat; power-adjustable pedals; and in-dash Windows CE computer with touch screen

XLT Custom Package (requires 4x2 and 3.7L V6 engine; n/a with XLT Chrome Package or front cloth 40/console/40 seats) includes chrome billet-style grille with body-color surround, 18-in. machined aluminum wheels, P265/60R18 OWL all-season tires, body-color front and rear bumpers, 4-in. body-color running boards, chrome exhaust tip, unique black cloth seats, unique door trim and instrument finish panels

**XLT Plus Package** (requires Trailer Tow Package; requires XLT Convenience Package or XLT In-Dash Computer Convenience Package) includes Reverse Sensing System, manual sliding rear window with privacy tint (Regular Cab), power sliding rear window with defrost and privacy tint

#### INTERIOR



Adobe Cloth

Standard (not available with two-tone exterior)



Steel Gray Cloth Standard



**Black Sport Cloth** Included with XLT Custom Package

EXTERIOR COLORS	INTE	RIOR	СО	LORS
Oxford White			lacktriangle	
Dark Blue Pearl Metallic				
Blue Flame Metallic				
Ingot Silver Metallic				
Sterling Gray Metallic				
Tuxedo Black Metallic				
Red Candy Metallic				
Tinted Clearcoat <sup>2</sup>				
Golden Bronze Metallic <sup>3</sup>				
Race Red <sup>3</sup>				
Pale Adobe Metallic <sup>3</sup>				

INTERIORS: Adobe Cloth Steel Gray Cloth Black Sport Cloth with Steel environment ▲ Optional Ingot Silver Two-Tone Accent exterior with Steel Gray Cloth interior

<sup>1</sup>With introductory 6-month subscription, <sup>2</sup>Added cost option. 3New for 2011.

Colors are representative only. See your dealer for actual paint/trim options.

#### **EXTERIOR**



Oxford White

Ingot Silver Two-Tone optional



Dark Blue Pearl Metallic

Ingot Silver Two-Tone optional



Blue Flame Metallic

Ingot Silver Two-Tone optional



Ingot Silver Metallic



Sterling Gray Metallic Ingot Silver Two-Tone optional




Tuxedo Black Metallic

Ingot Silver Two-Tone optional



**Red Candy Metallic Tinted Clearcoat** Ingot Silver Two-Tone optional



Golden Bronze Metallic



Race Red

Ingot Silver Two-Tone optional



Pale Adobe Metallic





# **FX2 & FX4**





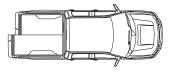
#### **SEATING, CAB AND BOX CONFIGURATIONS**







SuperCrew



SuperCab

5.5-ft./6.5-ft. Box Size





#### **FX2 & FX4 OPTIONAL FEATURES**

#### **MECHANICAL**

3.5L EcoBoost™ Ti-VCT engine (includes 26-gallon fuel tank)

Limited-slip differential rear axle (FX2 only)

Trailer brake controller

20-in. premium painted aluminum wheels

LT275/65R18C OWL all-terrain tires (FX4 only)

P275/55R20 OWL all-season tires (FX2 only)

P275/55R20 OWL all-terrain tires (FX4 only)

#### **INTERIOR**

Audio System from Sony 6-disc in-dash CD changer (requires FX Luxury Package)

Navigation System with Audio System from Sony single-CD/DVD player (requires FX Luxury Package)

#### **EXTERIOR**

6-in. painted angular running boards (standard on FX2)

Box side steps (requires 6.5-ft. box)

Factory-installed spray-in bedliner

Power moonroof

Rear view camera (requires FX Plus Package)

Stowable bed extender

Tailgate step

#### FORD WORK SOLUTIONS™

Cable Lock by Master Lock® (replaces cargo tie-down hooks)

#### **PACKAGES**

**FX Plus Package** (n/a with FX Luxury Package, Audio System from Sony or Navigation System) includes 6-disc in-dash CD changer; power, heated sideview mirrors with turn signal indicators, and driver's side auto-dimming feature; power-adjustable pedals; Reverse Sensing System; and power sliding rear window with defrost and privacy tint

**FX Luxury Package** (n/a with FX Plus Package) includes front FX Sport leather-trimmed 40/console/40 bucket seats; heated driver and front-passenger seats; 10-way power-adjustable driver and front-passenger seats; memory driver's seat; dual-zone electronic automatic temperature control; black leather-wrapped steering wheel with audio controls; memory, power-adjustable pedals; power-folding heated sideview mirrors with turn signal indicators, driver's side memory, auto-dimming features, and body-color mirror caps; Reverse Sensing System; 6-disc in-dash CD changer; rear view camera; power sliding rear window with defrost and privacy tint; and Remote Start System

Max. Trailer Tow Package (restrictions apply) includes Class IV trailer hitch receiver; 7-pin wiring harness; upgraded radiator; auxiliary transmission oil cooler; trailer brake controller; upgraded rear bumper; SelectShift Automatic™ transmission; and manual telescoping/folding trailer tow mirrors with power, heated glass, integrated turn signal indicators and security approach lamps



#### **INTERIOR**



Black Cloth Standard



Black Leather (requires FX Luxury Package)

EXTERIOR COLORS	INTERIOR	COLORS
Oxford White		
Blue Flame Metallic	•	
Ingot Silver Metallic	•	
Sterling Gray Metallic	•	
Tuxedo Black Metallic	•	
Red Candy Metallic		
Tinted Clearcoat <sup>1</sup>		
Race Red <sup>2</sup>	•	

INTERIORS: 

Black Cloth 

Black Leather

Colors are representative only. See your dealer for actual paint/trim options.

#### **EXTERIOR**



Oxford White



Blue Flame Metallic



Ingot Silver Metallic



Sterling Gray Metallic



Tuxedo Black Metallic



Red Candy Metallic Tinted Clearcoat



Race Red



18-in. Machined Aluminum Wheels Standard



20-in. Premium Painted Aluminum Wheels Optional





<sup>&</sup>lt;sup>1</sup>Added cost option. <sup>2</sup>New for 2011.

## **LARIAT**





#### **SEATING, CAB AND BOX CONFIGURATIONS**



Standard 40/20/40 split front seat



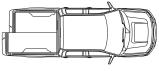
Available 40/flow-through console/40 front bucket seats



SuperCab



SuperCrew



5.5-ft./6.5-ft. Box Size





#### **LARIAT OPTIONAL FEATURES**

#### **MECHANICAL**

3.5L EcoBoost™ Ti-VCT engine (includes 26-gallon fuel tank)

6.2L V8 2-valve gas engine (SuperCrew only; requires Max. Trailer Tow Package and 145-in. WB) Limited-slip differential rear axle

Trailer brake controller

20-in. chrome-clad aluminum wheels (requires LARIAT Chrome Package)

20-in. 6-spoke machined aluminum wheels

P275/55R20 OWL all-terrain tires (4x4)

P275/55R20 OWL all-season tires (4x2)

LT275/65R18C OWL all-terrain tires (4x4; requires Off-Road Package)

Perforated leather-trimmed front bucket seats with heated and cooled power 10-way driver and front-passenger seats, memory driver's seat, and flow-through center console with floor shifter, rear air vent and 110-volt inverter

#### INTERIOR

Audio System from Sony 6-disc in-dash CD changer

Full-coverage rubber floor mats

Navigation System with Audio System from Sony single-CD/DVD player

6-in. chrome angular running boards (included with LARIAT Chrome Package)

Box side steps (requires 6.5-ft. box)

Power moonroof

Stowable bed extender

Tailgate step

Two-tone paint (includes accent-color bumpers and wheel-lip moldings)

#### FORD WORK SOLUTIONS™

Cable Lock by Master Lock® (replaces cargo tie-down hooks)

#### **PACKAGES**

LARIAT Chrome Package includes 18-in. chrome-clad aluminum wheels; chrome mesh grille insert; 6-in. chrome angular running boards; chrome exhaust tip; chrome front tow hooks; power, heated sideview mirrors with chrome mirror caps; and body-color door handles with chrome straps

LARIAT Plus Package includes 6-disc in-dash CD player, universal garage door opener, Reverse Sensing System, rear view camera, power-folding sideview mirrors, and Remote Start System

Max. Trailer Tow Package (restrictions apply) includes Class IV trailer hitch receiver; 7-pin wiring harness; upgraded radiator; auxiliary transmission oil cooler; trailer brake controller; upgraded rear bumper; SelectShift Automatic™ transmission; and chrome-capped manual telescoping/ folding trailer tow mirrors with power, heated glass, integrated turn signal indicators and security approach lamps

Off-Road Package (4x4 only; n/a with 6.2L V8 gas engine) includes 3.73 electronic-locking rear axle; fuel tank, transfer case and front differential skid plates; off-road tuned front shock absorbers; and 4x4 Off-Road box decal



#### INTERIOR



Adobe Leather



Black Leather

EXTERIOR COLORS	INTERIOR COLORS
Oxford White	
Dark Blue Pearl Metallic	
Ingot Silver Metallic <sup>1</sup>	
Sterling Gray Metallic <sup>1</sup>	
Tuxedo Black Metallic	
Red Candy Metallic Tinted Clearcoat <sup>2</sup>	
Golden Bronze Metallic <sup>1</sup>	
Pale Adobe Metallic <sup>1</sup>	
White Platinum	
Metallic Tri-coat <sup>2</sup>	
	_

INTERIORS: Adobe Leather Black Leather Optional Pale Adobe Two-Tone Accent exterior

<sup>1</sup>New for 2011. <sup>2</sup>Added cost option.

Colors are representative only. See your dealer for actual paint/trim options.

#### **EXTERIOR**



Oxford White

Pale Adobe Two-Tone optional



Dark Blue Pearl Metallic

Pale Adobe Two-Tone optional



Ingot Silver Metallic



Sterling Gray Metallic



Tuxedo Black Metallic Pale Adobe Two-Tone optional



Red Candy Metallic Tinted Clearcoat Pale Adobe Two-Tone optional



Golden Bronze Metallic Pale Adobe Two-Tone optional



Pale Adobe Metallic



White Platinum Metallic Tri-coat Pale Adobe Two-Tone optional



18-in. Bright Aluminum Wheels Standard



18-in. Chrome-Clad Aluminum Wheels Included with LARIAT Chrome Package



20-in. 6-Spoke Machined Aluminum Wheels Optional



Optional with LARIAT Chrome Package





# **KING RANCH®**









#### KING RANCH® OPTIONAL FEATURES

#### **MECHANICAL**

3.5L EcoBoost™ Ti-VCT engine (includes 26-gallon fuel tank)

Limited-slip differential rear axle

20-in. premium painted aluminum wheels

P275/55R20 OWL all-season tires (4x2)

P275/55R20 OWL all-terrain tires (4x4)

LT275/65R18 OWL all-terrain tires (4x4; requires Off-Road Pkg.)

#### **INTERIOR**

Full-coverage rubber floor mats

Navigation System with Audio System from Sony single-CD/DVD player

#### EVTEDIAD

6-in. chrome angular running boards

Box side steps (requires 6.5-ft. box)

Power moonroof

Stowable bed extender

Tailgate step

#### FORD WORK SOLUTIONS™

Cable Lock by Master Lock® (replaces cargo tie-down hooks)

#### **PACKAGES**

Max. Trailer Tow Package (restrictions apply) includes Class IV trailer hitch receiver; 7-pin wiring harness; upgraded radiator; auxiliary transmission oil cooler; trailer brake controller; upgraded rear bumper; SelectShift Automatic™ transmission; and chrome-capped manual telescoping/folding trailer tow mirrors with power, heated glass, integrated turn signal indicators and security approach lamps

**Off-Road Package** (4x4 only) includes 3.73 electronic-locking rear axle; fuel tank, transfer case and front differential skid plates; off-road tuned front shock absorbers; and 4x4 Off-Road box decal





18-in. 7-Spoke Aluminum Wheels with Painted Accents Standard



20-in. Premium Painted Aluminum Wheels Optional



**Chaparral Leather** 

**INTERIOR** 

EXTERIOR COLORS	INTERIOR COLOR
Oxford White	
Dark Blue Pearl Metallic	
Tuxedo Black Metallic	
Golden Bronze Metallic <sup>1</sup>	
White Platinum Metallic Tri-coat <sup>2</sup>	

#### INTERIOR:

■ Chaparral Leather with Adobe environment

A Pale Adobe Two-Tone Accent exterior

<sup>1</sup>New for 2011. <sup>2</sup>Added cost option.

Colors are representative only. See your dealer for actual paint/trim options.

#### **EXTERIOR**



Oxford White
Pale Adobe Two-Tone



Dark Blue Pearl Metallic Pale Adobe Two-Tone



Tuxedo Black Metallic Pale Adobe Two-Tone



Golden Bronze Metallic Pale Adobe Two-Tone



**White Platinum Metallic Tri-coat**Pale Adobe Two-Tone

#### **SEATING, CAB AND BOX CONFIGURATIONS**



40/flow-through console/40 front bucket seats



SuperCrew



5.5-ft./6.5-ft. Box Size





# **PLATINUM**





#### PLATINUM OPTIONAL FEATURES

#### **MECHANICAL**

3.5L EcoBoost™ Ti-VCT engine (includes 26-gallon fuel tank)

6.2L V8 2-valve gas engine (requires 145-in. WB and Max. Trailer Tow Package)

Limited-slip differential rear axle

#### **INTERIOR**

Full-coverage rubber floor mats

Navigation System with Audio System from Sony single-CD/DVD player

#### **EXTERIOR**

Box side steps (requires 6.5-ft. box)

Power moonroof

Skid plates (4x4; front differential, transfer case and fuel tank)

Stowable bed extender

Tailgate step

#### **PACKAGES**

Max. Trailer Tow Package (restrictions apply) includes Class IV trailer hitch receiver; 7-pin wiring harness; upgraded radiator; auxiliary transmission oil cooler; trailer brake controller; upgraded rear bumper; SelectShift Automatic™ transmission; and chrome-capped manual telescoping/folding trailer tow mirrors with power, heated glass, integrated turn signal indicators and security approach lamps



#### **INTERIOR**



Steel Gray Leather



Sienna Brown Leather

EXTERIOR COLORS	INTERIOR COLORS
Ingot Silver Metallic	
Sterling Gray Metallic	
Tuxedo Black Metallic	
Red Candy Metallic Tinted Clearcoat <sup>1</sup>	
Golden Bronze Metallic <sup>2</sup>	
White Platinum Metallic Tri-coat <sup>1</sup>	

#### INTERIOR:

- Steel Gray Leather with Steel environment
- Sienna Brown Leather with Black environment

<sup>1</sup>Added cost option. <sup>2</sup>New for 2011.

Colors are representative only. See your dealer for actual paint/trim options.

#### **EXTERIOR**



Ingot Silver Metallic



Sterling Gray Metallic



Tuxedo Black Metallic



Red Candy Metallic Tinted Clearcoat



Golden Bronze Metallic



White Platinum Metallic Tri-coat



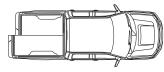
20-in. Polished Aluminum Wheels

#### **SEATING, CAB AND BOX CONFIGURATIONS**









5.5-ft./6.5-ft. Box Size





# **FORD HARLEY-DAVIDSON™ F-150**





#### FORD HARLEY-DAVIDSON™ F-150 OPTIONAL FEATURES

#### **INTERIOR**

Full-coverage rubber floor mats

#### **EXTERIOR**

Stowable bed extender

Tailgate step





#### **INTERIOR**



Black/Silver Smoke Two-Tone Leather

EXTERIOR COLORS	INTERIOR COLOR
Ingot Silver Metallic	
Tuxedo Black Metallic	
INTERIOR: Black/Silver Smoke Tv	vo-Tone Leather

Colors are representative only. See your dealer for actual paint/trim options.

#### **EXTERIOR**



Ingot Silver Metallic



Tuxedo Black Metallic



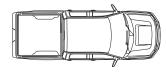
SEATING, CAB AND BOX CONFIGURATIONS







SuperCrew



5.5-ft. Box Size





# **SVT RAPTOR**







#### SVT RAPTOR OPTIONAL FEATURES

#### **INTERIOR**

Navigation System with Audio System from Sony single-CD/DVD player (requires RAPTOR Luxury Package)

Power moonroof

#### **EXTERIOR**

Stowable bed extender

Tailgate step

#### **PACKAGES**

Exterior Graphics Package includes bodyside decals

**Hood Graphics Package** 

Interior Color Accent Package includes unique front leather-trimmed 40/console/40 bucket seats with orange inserts, rear vinyl 60/40 split bench with orange accents, and orange accents on the IP center stack appliqué and door trim appliqué

RAPTOR Luxury Package includes 40/console/40 front seats with 10-way power, heat, and driver's side memory feature; dual-zone electronic automatic temperature control; Audio System from Sony with 6-disc in-dash CD changer; power-folding heated sideview mirrors with memory, turn signal indicators, security approach lamps, driver's side auto-dimming feature and body-color mirror caps; power-adjustable pedals with memory feature; and Remote Start System

RAPTOR Plus Package includes rear view camera and trailer brake controller



#### **INTERIOR**



Black Leather/Cloth



Black Leather/Cloth with Orange Accents

EXTERIOR COLORS	INTERIOR COLORS
Oxford White	
Blue Flame Metallic	
Ingot Silver Metallic <sup>1</sup>	
Tuxedo Black Metallic	
Molten Orange Metallic Tri-coat <sup>2</sup>	

#### INTERIOR:


■ Black Leather/Cloth

■ Black Leather/Cloth with Orange accents

<sup>1</sup>New for 2011. <sup>2</sup>Added cost option.

Colors are representative only. See your dealer for actual paint/trim options.

#### **EXTERIOR**



Oxford White



Blue Flame Metallic



Ingot Silver Metallic



Tuxedo Black Metallic



Molten Orange Metallic Tri-coat



17-in. Painted Aluminum Wheels with Machined Finish Standard

#### **SEATING, CAB AND BOX CONFIGURATIONS**



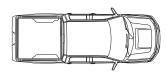
40/flow-through console/40 front bucket seats



SuperCab



SuperCrew



5.5-ft. Box Size





# FACTORY OPTIONS ENHANCE FUNCTIONALITY.













FORD WORK SOLUTIONS<sup>™</sup> help increase your productivity with smart options like CABLE LOCK (A) by Master Lock.® This 10-ft. vinyl-coated, retractable, braided-steel cable spools out of a rugged case mounted right in your cargo box, making it easy to secure your gear. An available INTERNET-CAPABLE IN-DASH COMPUTER (B) features Garmin® navigation, hands-free calling, and a convenient touch screen with wireless keyboard.¹ The available Tool Link™ system uses RFID (radio frequency ID) technology from DeWALT® to help track your tools before and after each job.² The available Crew Chief™ fleet management system¹ from Microlise® helps track your vehicles and keep them in shape with maintenance reports.³

**STOWABLE BED EXTENDER (C)** folds out, clamps together and secures with a bolt-action latch. Made of rugged fiberglass-reinforced polypropylene, this optional 21-in.-tall barrier lets you haul with the tailgate down or secure smaller loads with the tailgate up.4

**REMOTE START SYSTEM (D)** is new for 2011. In addition to starting your truck, this factory-installed feature can automatically adjust the cabin temperature based on the temperature outside. It will even activate the heated and cooled front seats (if equipped). You'll find it standard on KING RANCH,® PLATINUM, LARIAT LIMITED and Ford Harley-Davidson™ F-150.

**POWER-ADJUSTABLE PEDALS (E)** enable drivers to customize the placement of their brake and accelerator pedals for optimal comfort and precise control. Available on XLT, FX2 and FX4; standard and includes memory feature on LARIAT, KING RANCH, PLATINUM, LARIAT LIMITED and Ford Harley-Davidson F-150.

**TRAILER TOW MIRRORS (F)** manually telescope and fold forward or backward so you can get through tight spaces. Whether you're towing or not, the large viewing area and convex lens on these available mirrors help improve visibility and reduce blind spots.

<sup>4</sup>Some features are unavailable while driving. Not available with SYNC or Sirius Satellite Radio. See your dealer for details. <sup>2</sup>Tool Link system cannot read tagged items stored in metal tool boxes. <sup>3</sup>Service fee required. <sup>4</sup>Shown with aftermarket bedliner.





## **FORD CUSTOM ACCESSORIES**















Also available:

#### **APPEARANCE**

Ford Custom Graphics by Original Wraps,™ Inc.¹ Chrome Grille Inserts Chrome Exhaust Tip

#### **BED PRODUCTS**

Bed Extender Bed Mats Sport Liner Sport Liner Carpeted Protector by BedRug™1 Spray-In Bedliner by Artlux®1 Hard-Folding Tonneau Cover by REV®1 Soft-Folding Tonneau Cover by TruXedo®1 Soft Roll-Up Tonneau Cover by Advantage1 Retractable Stake Pocket Tie-Downs by Bull Accessories1

#### **ELECTRONICS**

Backup Alarm by ECCO®1 Forward or Reverse Bumper-Mounted Parking Assist System by EchoMaster®1 HitchScan™ Rear Park Assist Sensor and Hitch Step by EchoMaster<sup>1</sup> Portable Navigation Systems by Garmin®1 Remote Start Systems Keyless Entry Keypad Vehicle Security System

#### **WHEELS**

Wheel Locks

**Auto-Dimming Rearview Mirror** Soft Cargo Organizers and Soft Cargo Cooler Bag

Leather-Trimmed Interior Seating by Katzkin®1

#### **CARGO MANAGEMENT SYSTEM**

Cleat Tie-Downs Load Bars Bed Divider Kits Cargo Storage Sidebox Front Header Bar Bed Side Rails Tailgate Liner

#### **EXTERIOR**

Power and Manual Sliding Rear Windows Racks and Carriers by THULE®1 Sportz® Truck Tents by Napier1 Deflectors - Hood and Side Window Moonroof Deflector Retractable Rear Step by Bestop<sup>1,2</sup> Retractable Side Bed Steps Splash Guards Trailer Tow Mirrors **Trailer Towing Accessories** 

<sup>1</sup>Ford Licensed Accessories. <sup>2</sup>Driver's side only.



To learn more about Ford Custom Accessories and to shop online, visit fordaccessories.com.



Genuine Ford Accessories will be warranted for whichever provides you the greatest benefit: 12 months or 12,000 miles (whichever occurs first), or the remainder of your Bumper-to-Bumper 3-year/36,000-mile New Vehicle Limited Warranty. Contact your local Ford Dealer for details and a copy of the limited warranty. Ford Licensed Accessories (FLA) are warranted by the accessory manufacturer's warranty. Ford Licensed Accessories are fully designed and developed by the accessory manufacturer and have not been designed or tested to Ford Motor Company engineering requirements. Contact your Ford Dealer for details regarding the manufacturer's limited warranty and/or a copy of the FLA product limited warranty offered by the accessory manufacturer.

INVISION is a trademark of Audiovox Corporation. Garmin is a registered trademark of Garmin Ltd. Katzkin is a registered trademark of Katzkin Leather, Inc. THULE is a registered trademark of Thule Sweden AB.







#### WE RACE, YOU WIN.

Inspired by decades of Built Ford Tough® desert race wins, Ford Racing offers exclusive performance equipment designed to take your F-150 SVT RAPTOR to the next level.

- Wheels
- Auxiliary Lighting
- Gears
- Skid Plates
- And More

For complete details and availability, ask your Ford Dealer or visit FordRacingParts.com/Raptor.



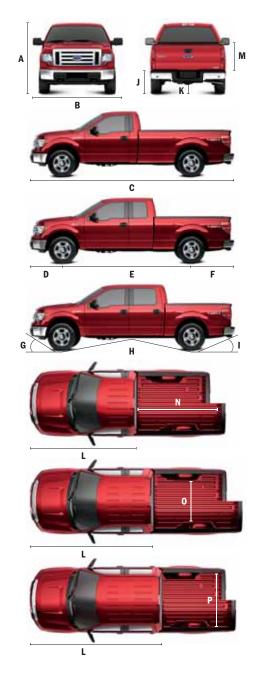




# **TECHNICAL SPECIFICATIONS**

#### **DIMENSIONS**

A. Height – 6.5' box A. Height – 6.5' box A. Height – 6.5' box T. 6.5' box T. 6.5' box T. 6.5' box T. 76.9'76.0" T. 76.8'776.7" T. 77.9.2'' T. 77.9.2'' T. 77.9.2'' T. 79.2'' T. 79.1' T. 79	EXTERIOR	REGULAR CAB 4x2/4x4	SUPERCAB 4x2/4x4	SUPERCREW 4x2/4x4	SVT RAPTOR 4x4 SUPERCAB/SUPERCREW
A. Height — 8' box B. Width — Excluding mirrors B. Width — Excluding mirrors B. Width — Including standard mirrors B. Width — Including standard mirrors B. Width — Including standard mirrors 97.0" 9	A. Height – 5.5' box	_	_	74.8"/75.9"	78.5"/78.4"
B. Width — Excluding mirrors B. Width — Including standard width and standard width	A. Height – 6.5' box	74.8"/76.0"	75.2"/76.1"	74.6"/75.6"	-
B. Width — Including standard mirrors B. Width — Including standard mirrors 97.0" 97	A. Height — 8' box	75.0"/76.0"	75.8"/76.7"	-	-
B. Width – Including standard mirrors   105.2"				1 -	
B. Width — Including trailer tow mirrors C. Length — 5.5' box C. Length — 6.5' box C. Length — 6.5' box C. Length — 8' box D. Overhang — Front S. Wheelbase — 5.5' box E. Wheelbase — 8' box D. Verhang — Rear E. Wheelbase — 8' box H. Ramp breakover angle — 6.5' box H. Ramp breakover angle — 6.5' box L. Angle of departure — 6.5' box L. Angle of departure — 6.5' box D. Angle of departure — 6.5' box D. J. Load floor height — 5.5' box D. J. Load floor height — 6.5' box D. L. Cab length D. L. Cab length D. Cab					
C. Length – 5.5' box					
C. Length – 6.5 box	•	105.2"	105.2"		
C. Length – 8' box D. Overhang – Front D. Overhang – Front Sa.3" Sa.0" Sa.4" Sa.3" Sa.3" Sa.3" Sa.0" Sa.3" Sa.3" Sa.3" Sa.0" Sa.3" Sa.3" Sa.0" Sa.3" Sa.3" Sa.0" Sa.3" Sa.0" Sa.3" Sa.0" Sa.3" Sa.3" Sa.3" Sa.0" Sa.3" Sa.0" Sa.3" Sa.0" Sa.3" Sa.3" Sa.0" Sa.3" Sa.0" Sa.3" Sa.0" Sa.3" Sa.0" Sa.3" Sa.0" Sa.3" Sa.0" S	0	-	-		· '
D. Overhang – Front       38.3"       38.3"       38.3"       38.0"         E. Wheelbase – 6.5' box       125.9"       144.5"       133.3"/145.2"         E. Wheelbase – 6.5' box       125.9"       144.5"       163.1"       —         F. Overhang – Rear       49.0"       49.0"       49.0"       49.3"/48.9"         G. Angle of approach – 6.5' box       22.4"/23.8"       23.1"/23.9"       22.4"/23.9"       22.4"/23.9"         G. Angle of approach – 6.5' box       22.7"/23.5"       24.5"/25.5"       —       —         H. Ramp breakover angle – 5.5' box       17.7"/17.1"       16.8"/15.4"       15.1"/13.9"       —         H. Ramp breakover angle – 8' box       17.7"/17.7"       17.3"/15.4"       —       —       15.1"/13.9"       —         H. Ramp breakover angle – 8' box       17.7"/17.1"       16.8"/15.4"       —       —       11.7"/14.8"       —				243.9"	
E. Wheelbase – 5.5' box E. Wheelbase – 6.5' box I.25.9" I.44.5" I.46.5" I.46.8" I.46.8	•			20 2"	
E. Wheelbase – 6.5' box E. Wheelbase – 8' bo	9	36.3	30.3		
E. Wheelbase – 8' box F. Overhang – Rear F. Overhang – S.5' box F. Overhang – C.5' box F. Overhang – C		125.0"	1// 5"		133.3 / 145.2
F. Overhang – Rear         49.0"         49.0"         49.0"         49.0"         49.3"/48.9"           G. Angle of approach – 5.5' box         –         –         22.3°/23.8°         23.1°/23.9°         22.4°/23.9°         –           G. Angle of approach – 6.5' box         22.4°/23.5°         22.4°/25.5°         –         –           H. Ramp breakover angle – 5.5' box         17.7°/17.1°         16.8°/15.4°         15.7°/14.8°         21.1°/19.5°           H. Ramp breakover angle – 6.5' box         17.7°/17.1°         16.8°/15.4°         15.1°/13.9°         –           I. Angle of departure – 5.5' box         17.0°/15.7°         17.3°/15.4°         –         –           I. Angle of departure – 5.5' box         23.9°/25.3°         23.8°/25.1°         22.8°/24.0°         22.8°/22.7°           I. Angle of departure – 5.5' box         24.6°/26.1°         24.8°/26.0°         –         –           J. Load floor height – 5.5' box         34.1″/35.3°         33.8″/34.9°         33.0″/33.9°         36.4″/36.2°           J. Load floor height – 8' box         34.1″/35.3°         33.8″/34.9°         32.8°/33.6°         –           J. Cab length         126.3°         144.9°         156.7°         41.0°           K. Ground clearance – 5.5' box         8.5″/84°         9.3″/9.1°				_	
G. Angle of approach — 5.5' box G. Angle of approach — 6.5' box G. Angle of approach — 6.5' box D. Angle of approach — 6.5' box H. Ramp breakover angle — 5.5' box H. Ramp breakover angle — 6.5' box H. Ramp breakover angle — 6.				49 O"	/0 3"//8 0"
G. Angle of approach — 6.5' box G. Angle of approach — 8' box G. Angle of approach — 8' box H. Ramp breakover angle — 5.5' box H. Ramp breakover angle — 6.5' box H. Ramp breakover angle — 6.5' box H. Ramp breakover angle — 8' box I 7.7°/17.1° I Angle of departure — 5.5' box I Angle of departure — 5.5' box I Angle of departure — 8' box I Angle of departure — 8' box I Load floor height — 6.5' box J. Load floor height — 8' box J. Load floor height — 8' box J. Load floor height — 8' box J. Load floor height — 6.5' box J. Load floor height — 8' box J. Load floor	•	43.0	43.0		'
G. Angle of approach — 8' box		22.4°/23.8°	23.1°/23.9°		_ 50.5 / 50.2
H. Ramp breakover angle = 5.5' box H. Ramp breakover angle = 6.5' box H. Agle of departure = 8' box H. Agle of departure = 8' box H. Agle of departure = 8' box H. Agle of departure = 6.5' box H. Agle of departure = 6.5' box H. Ramp breakover angle = 6.5' box H. Ramp breakover = 6.5' b				_	_
H. Ramp breakover angle = 6.5' box H. Ramp breakover angle = 8' box 17.0°/15.7° 17.1° 16.8°/15.4° 17.3°/15.1° 17.3	9	_ ,		15.7°/14.8°	21.1°/19.5°
H. Ramp breakover angle — 8' box I. Angle of departure — 5.5' box I. Angle of departure — 8' box I. Load floor height — 5.5' box I. Load floor height — 5.5' box I. Load floor height — 8' box II. Load floor height — 8' box II. Load floor height — 8' box III. Row III. Cab length III. Ca		17.7°/17.1°	16.8°/15.4°		_
Angle of departure	<b>H</b> . Ramp breakover angle — 8' box		17.3°/15.4°	_ ′	_
Angle of departure	<ol> <li>Angle of departure – 5.5' box</li> </ol>	_	_	22.9°/24.0°	22.8°/22.7°
J. Load floor height - 5.5' box J. Load floor height - 6.5' box J. Load floor height - 6.5' box J. Load floor height - 8' box J. Load floor height 7.9"/8.3" J. Load floor height - 8' box J. Load floor height 7.9"/8.3" J. Load floor height				22.8°/23.8°	-
J. Load floor height — 6.5' box J. Load floor height — 8' Jan. Jan. Jan. Jan. Jan. Jan. Jan. Jan.	<ol> <li>Angle of departure — 8' box</li> </ol>	24.6°/26.1°	24.8°/26.0°	-	-
J. Load floor height — 8' box       34.7"/36.0"       34.6"/35.7"       —       —         K. Ground clearance — 5.5' box       —       —       7.9"/8.3"       9.5"/9.3"         K. Ground clearance — 6.5' box       8.2"/8.5"       8.6"/8.4"       8.0"/8.1"       —         K. Ground clearance — 8' box       8.5"/8.4"       9.3"/9.1"       —       —         L. Cab length       126.3"       144.9"       156.7"       145.2"/157.0"         INTERIOR         1st Row         Head room       41.0"       41.0"       41.0"       41.0"         Shoulder room       66.6"       65.9"       65.9"       65.9"         Hip room       60.5"       60.5"       60.5"       60.5"         Leg room       41.4"       41.4"       41.4"       41.4"         Pack       41.4"       41.4"       41.4"       41.4"         Pack       40.3"       39.7"/40.3"       39.7"/40.3"         Shoulder room       —       65.7"       65.5"       65.5"       65.7"/65.5"         Hip room       —       65.4"       64.6"       65.4"/64.6"       65.4"/64.6"       65.4"/64.6"       65.4"/64.6"       65.4"/64.6"       65.5"       81.3       33.4"					36.4"/36.2"
K. Ground clearance – 5.5' box K. Ground clearance – 6.5' box K. Ground clearance – 6.5' box K. Ground clearance – 8' box K. Ground clearance – 6.5' box K. Ground clea	S .	l '		32.8"/33.6"	-
K. Ground clearance — 6.5' box K. Ground clearance — 8' box L. Cab length    126.3"	9	34.7"/36.0"	34.6"/35.7"	7.011/0.011	0.511/0.011
K. Ground clearance — 8' box L. Cab length  126.3"  144.9"  156.7"  145.2"/157.0"  INTERIOR  1st Row  Head room Shoulder room Hip room Leg room Head room Shoulder room Head room Shoulder room  Carego BOX  Volume (cu. ft.)  M. Inside height  N. Length at floor  O. Width at wheelhouse  8.5"/8.4" 9.3"/9.1"  -		- 0.011/0.E11	0.611/0.411		9.5"/9.3"
L. Cab length 126.3" 144.9" 156.7" 145.2"/157.0"  INTERIOR  1st Row  Head room 41.0" 41.0" 41.0" 45.9" 65.9" 65.9" 65.9" 65.9" 60.5"			· '	0.0 / 0.1	
INTERIOR		1		156.7"	145.2"/157.0"
Strain   S			1 - 1 - 1 - 1		
Head room					
Shoulder room       66.6"       65.9"       65.9"       65.9"         Hip room       60.5"       60.5"       60.5"       60.5"         Leg room       41.4"       41.4"       41.4"       41.4"         2nd Row       -       39.7"       40.3"       39.7"/40.3"         Shoulder room       -       65.7"       65.5"       65.7"/65.5"         Hip room       -       65.4"       64.6"       65.4"/64.6"         Leg room       -       33.4"       43.5"       33.4"/43.5"         CARGO BOX       5.5' Box       6.5' Box       8' Box         Volume (cu. ft.)       55.4       65.5       81.3         M. Inside height       22.4"       22.4"       22.4"         N. Length at floor       67.0"       78.8"       97.4"         O. Width at wheelhouse       50.0"       50.0"       50.0"		44.01	44.01	44.0"	44.01
Hip room Leg room Leg room 41.4" 41.4" 41.4" 41.4" 41.4" 41.4" 41.4" 41.4" 41.4"  2nd Row Head room Head room Hip room H					
Leg room       41.4"       41.4"       41.4"       41.4"         2nd Row       —       39.7"       40.3"       39.7"/40.3"         Shoulder room       —       65.7"       65.5"       65.7"/65.5"         Hip room       —       65.4"       64.6"       65.4"/64.6"         Leg room       —       33.4"       43.5"       33.4"/43.5"         CARGO BOX       5.5' Box       6.5' Box       8' Box         Volume (cu. ft.)       55.4       65.5       81.3         M. Inside height       22.4"       22.4"       22.4"         N. Length at floor       67.0"       78.8"       97.4"         O. Width at wheelhouse       50.0"       50.0"       50.0"					
2nd Row     -     39.7"     40.3"     39.7"/40.3"       Shoulder room     -     65.7"     65.5"     65.7"/65.5"       Hip room     -     65.4"     64.6"     65.4"/64.6"       Leg room     -     33.4"     43.5"     33.4"/43.5"       CARGO BOX     5.5' Box     6.5' Box     8' Box       Volume (cu. ft.)     55.4     65.5     81.3       M. Inside height     22.4"     22.4"     22.4"       N. Length at floor     67.0"     78.8"     97.4"       O. Width at wheelhouse     50.0"     50.0"     50.0"	•				
Head room	· ·				
Shoulder room		_	39.7"	40.3"	39.7"/40.3"
Hip room Leg room		_			l '
CARGO BOX         5.5' Box         6.5' Box         8' Box           Volume (cu. ft.)         55.4         65.5         81.3           M. Inside height         22.4"         22.4"         22.4"           N. Length at floor         67.0"         78.8"         97.4"           O. Width at wheelhouse         50.0"         50.0"         50.0"	Hip room	_	65.4"	64.6"	
Volume (cu. ft.)       55.4       65.5       81.3         M. Inside height       22.4"       22.4"       22.4"         N. Length at floor       67.0"       78.8"       97.4"         0. Width at wheelhouse       50.0"       50.0"       50.0"	Leg room	-	33.4"	43.5"	33.4"/43.5"
M. Inside height       22.4"       22.4"       22.4"         N. Length at floor       67.0"       78.8"       97.4"         0. Width at wheelhouse       50.0"       50.0"       50.0"	CARGO BOX	5.5' Box	6.5' Box	8' Box	
M. Inside height       22.4"       22.4"       22.4"         N. Length at floor       67.0"       78.8"       97.4"         0. Width at wheelhouse       50.0"       50.0"       50.0"	Volume (cu. ft.)	55.4	65.5	81.3	
N. Length at floor       67.0"       78.8"       97.4"         O. Width at wheelhouse       50.0"       50.0"       50.0"	, ,	22.4"	22.4"	22.4"	
<b>0</b> . Width at wheelhouse 50.0" 50.0"	•				
	•	1		1	



#### **MECHANICAL**

FRONT SUSPENSION Type Axle (rating @ ground)	Coil-over-shock 3,150 lbs4,050 lbs.
REAR SUSPENSION Type Axle (rating @ ground)	Solid axle 3,500 lbs4,800 lbs.
STEERING Assist	Electric power-assisted steering (n/a with 6.2L V8 engine) Hydraulic power-assisted steering (6.2L V8 engine only)
BRAKES	
Туре	4-wheel vented-disc ABS
Front (rotor diameter)	13.8"
Rear (rotor diameter)	13.7"





## **TECHNICAL SPECIFICATIONS**

#### **POWERTRAINS**

	3.7L Ti-VCT 4-VALVE V6 FFV	5.0L Ti-VCT 4-VALVE V8 FFV	6.2L VCT 2-VALVE V8	3.5LTi-VCT 4-VALVE ECOBOOST™
Configuration	DOHC	DOHC	SOHC	DOHC
Fuel injection	Sequential Electronic	Sequential Electronic	Sequential Electronic	Direct Injection
Engine control system	Electronic	Electronic	Electronic	Electronic
Induction system	Naturally aspirated	Naturally aspirated	Naturally aspirated	Twin-turbocharged, intercooled
Battery	12-volt; 750-CCA/ 78-amp-hr	12-volt; 750-CCA/ 78-amp-hr	12-volt; 750-CCA/ 78-amp-hr	12-volt; 750-CCA/ 78-amp-hr
Cooling system	Pressurized series flow	Pressurized series flow	Pressurized series flow	Pressurized series flow
Cylinders	6	8	8	6
Cylinder head	Aluminum	Aluminum	Aluminum	Aluminum
Block material	Aluminum	Aluminum	Cast iron	Aluminum
Bore/Stroke	3.76"/3.45"	3.63"/3.65"	4.02"/3.74"	3.64"/3.45"
Compression ratio	10.5:1	10.5:1	9.8:1	10.0:1
Horsepower/rpm	302 @ 6,500	360 @ 5,500	411 @ 5,500	365 @ 5,000
Torque lbft./rpm	278@4,000	380@4,250	434@4,500	420@2,500
Recommended fuel	Regular unleaded or E85	Regular unleaded or E85	Regular unleaded	Regular unleaded
Transmission	6-speed auto. with tow/haul	6-speed auto. with tow/haul	6-speed auto. with tow/haul	6-speed auto. with tow/haul
2011 EPA-Estimated Fuel Economy (Gas)				
4x2 city	17 mpg	15 mpg	13 mpg	16 mpg
4x2 hwy	23 mpg	21 mpg	18 mpg	22 mpg
4x2 combined	19 mpg	17 mpg	14 mpg	18 mpg

#### **MAXIMUM PAYLOAD WEIGHT RATINGS (LBS.)**

WAXIIVIUW PAYLUAD WEIGHT KATINGS (LBS.)												
	BAAV	REGULA	R CAB	SUPERC	AB	SUPERCREW						
	MAX. GVWR (LBS.)	126.0" WB	145.0" WB	133.0" WB	145.0" WB	163.0" WB	145.0" WB	157.0" WB				
<b>4x2</b> 3.7L V6 FFV	6,450 6,700 6,750 6,800	1,710 - - -	- 1,900 -	- - -	- 1,600 - -	- - -	- - - 1,620	- - -				
5.0L V8 FFV	6,650 7,050 7,100 8,200	1,820 - - -	- 2,100 - 3,060 <sup>1</sup>	_ _ _ _	_ 1,820 _ _	- - - 2,6701	- 1,800 -	_ _ 1,660 _				
6.2L 2-Valve V8	7,250 7,350	_	_	_	_	_	1,410 <sup>2</sup> 1,680 <sup>3</sup>	_				
3.5L EcoBoost	7,050 7,100 7,350 7,500 7,550 8,200	- - - - -	2,060 - - - - - 3,060 <sup>1</sup>	- - - - -	1,800 - - 2,070 <sup>3</sup> -	- - - - - 2,6701	- 1,760 1,880 <sup>3</sup> - -	- 1,670 - - 2,000 <sup>3</sup>				
<b>4x4</b> 3.7L V6 FFV	6,650 6,900 6,950	1,670 - -	- - 1,860	  -  -	_ 1,510 _	_ _ _	  -  -					
5.0L V8 FFV	6,800 7,200 7,350 8,200	1,720 - - -		_ _ _ _	_ 1,680 _ _	- - 2,360 <sup>1</sup>		_ _ 1,570 _				
6.2L 2-Valve V8	7,000 7,300 7,350 7,770	_ _ _ _	_ _ _	930 <sup>4</sup> - -	_ _ _	- - -	- 1,030 <sup>4</sup> 1,230 <sup>2</sup> 1,770 <sup>3</sup>	_ _ _				
3.5L EcoBoost	7,200 7,350 7,650 7,700 8,200	_ _ _ _	2,000 - - - 2,860 <sup>1</sup>	- - - -	1,760 - - 2,080 <sup>3</sup>	_ _ _ _ _ 2,440¹	1,590 - 1,960 <sup>3</sup> -					

#### **CONVENTIONAL TOWING — MAXIMUM LOADED TRAILER WEIGHT RATINGS (LBS.)**

ENGINE			REGULAR CAB				SUPERCAB					SUPERCREW			
	AXLE RATIO	GCWR (LBS.)	126" WB 4x2	126" WB 4x4	145" WB 4x2	145" WB 4x4	133" WB 4x4	145" WB 4x2	145" WB 4x4	163" WB 4x2	163" WB 4x4	145" WB 4x2	145" WB 4x4	157" WB 4x2	157" WB 4x4
3.5L Ti-VCT 4-Valve EcoBoost	3.15	14,000	_	_	8,800	_	_	8,600	_	_	_	8,500	_	8,400	_
	3.31	14,000	-	_	_	8,600	_	_	8,400	_	_	_	8,200	_	8,000
	3.55	15,000	_	_	9,800	_	_	_	_	_	_	Ī-	_	_	_
		15,200	-	_	_	9,800	-	9,800	_	_	_	-	_	_	_
		15,300	-	_	_	_	_	_	_	_	_	9,800	_	9,700	_
		15,400	-	_	_	_	-	_	9,800	_	_	_	_	_	_
		15,500	-	_	_	_	-	_	_	_	_	-	9,700	_	9,600
	3.73	15,200	_	_	_	9,800	_	_	_	_	_	Ī-	_	_	_
		15,400	-	_	_	<u>-</u>	-	_	9,800	_	_	-	_	_	_
		15,500	-	_	_	_	-	_	_	_	_	-	9,700	_	9,500
		16,700	-	_	11,300 <sup>1</sup>	_	_	_	_	_	_	_	_	_	_
		16,900	-	_	_	_	_	11,300 <sup>3</sup>	_	_	_	11,300 <sup>3</sup>	_	_	_
		17,000	-	_	_	_	-	_	_	_	_	_	_	$11,300^3$	_
		17,100	-	_	_	11,300 <sup>1</sup>	-	_	$11,300^3$	11,300 <sup>1</sup>	11,200 <sup>1</sup>	-	11,300 <sup>3</sup>	_	$11,200^3$
	4.10	17,100	-	_	_	_	_	_	11,300³	_	_	-	11,300 <sup>3</sup>	-	11,200³
3.7L Ti-VCT 4-Valve V6 FFV	3.55	10.400	5,500	_	_	_	_	_	_	_	_	_	_	_	_
		10,600	<u>-</u>	_	5,600	_	-	_	_	_	_	_	_	_	_
	3.73	10,900	6,000	5,700	_	_	_	_	_	_	_	Ī-	_	_	_
		11,100	-	_	6,100	5,800	-	5,800	5,500	_	_	5,700	_	_	_
5.0L Ti-VCT 4-Valve V8 FFV	3.31	12,900	7,900	_	1_	_	_	_	_	_	_	1_	_	_	_
		13,500	-	_	8,400	_	_	8,100	_	_	_	8,000	_	7,900	_
	3.55	12,900	1_	7,600	1_	_	1_	_	_	_	_	1-	_	_	_
		13,300	8,300	_	_	_	-	_	_	_	_	_	_	_	_
		13,500	_ ·	_	_	8,200	-	_	7,800	_	_	8.000	7,700	7,900	7,500
		14,900	-	_	9,800	<u>-</u> '	-	9,500	<u> </u>	_	_		<u> </u>	<u> </u>	_
	3.73	13,300	_	8,000	_	_	-	_	_	_	_	Ī-	_	_	_
		14,900	_		_	_	-	_	_	_	_	9,400	_	9,300	_
		15,100	_	_	_	9.800	-	_	9,400	_	_	<u>-</u>	9.300	<u> </u>	9,100
		15,300	-	_	10,000 <sup>1</sup>	9,700 <sup>1</sup>	-	_	-	9,600 <sup>1</sup>	9,300¹	-	-	_	_
6.2L VCT 2-Valve V8	3.73	13.500	_	_	_	_	_	_	_	1_	_	7.500 <sup>2</sup>	7.200 <sup>2</sup>	_	_
	5.10	17,100	_	_	_	_	_	_	_	_	_	11,300 <sup>3</sup>	11,100 <sup>3</sup>	_	_
	4.10	12,400	1_	_	_	_	6,0004	_	_	_	_	1_	_	_	_
		14.700	_	_	_	_		_	_	_	_	1_	8.0004	_	_

<sup>1</sup>Heavy-Duty Payload Package only. <sup>2</sup>Ford Harley-Davidson™ F-150 and LARIAT LIMITED only. <sup>3</sup>Max. Trailer Tow Package only. <sup>4</sup>SVT RAPTOR only.



