

## Control Your Vehicle

Access complimentary remote features, like start\*/stop, lock/unlock, schedule a start, locate vehicle and vehicle status check on FordPass Connect™-equipped vehicles.\*\*

Search FordPass and download the app:



# FordPass. Built to Keep You Moving.™

Focus on the important things in life with an app that puts your ownership experience in the palm of your hand.



## Be Rewarded

With FordPass Rewards™, earn Points with every service visit and redeem those Points for discounts on service, accessories or your next new vehicle purchase.



## Schedule Service

Vehicle Health Alerts let you know when your Ford needs care. When it's time for service, FordPass makes scheduling easy.† And, with a preferred Ford dealer, the process is practically seamless.



## Ford Guides on Call

When you need help, friendly FordGuides are there to offer one-on-one assistance via live chat or phone, directly from the app.



## Get Help On The Road

Roadside assistance services like fuel delivery, flat-tire repair and more are just a call or e-request away.††



## Locate Your Vehicle

Forgot where you parked? No problem. FordPass remembers your location in select cities.



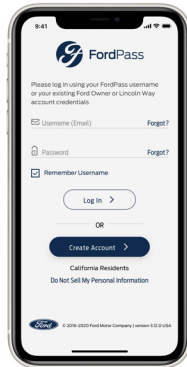
## Learn About Your Ford

When you need important vehicle information, FordPass puts it at your fingertips.

\*Automatic transmissions only. \*\*FordPass Connect (optional on select vehicles), the FordPass App and complimentary Connected Service are required for remote features (see FordPass Terms for details). Connected service and features depend on compatible AT&T network availability. Evolving technology/cellular networks/vehicle capability may limit functionality and prevent operation of connected features. Connected service excludes Wi-Fi hotspot. †At participating dealers. ††Modem must be activated within 60 days of purchase through the FordPass app on a smartphone and remain active for at least 6 months after activation. Members will receive FordPass Rewards Points that can be redeemed for complimentary maintenance. Buyers of non-modem equipped vehicles will also receive Points for Complimentary Maintenance after enrollment. Visit a participating dealer for details. †Roadside assistance is included for certain owners and available to everyone for a per-service fee. Ford reserves the right to change program details without obligations. Apple and the Apple logo are trademarks of Apple Inc., registered in the U.S. and other countries. App Store is a service mark of Apple Inc. Android, Google Play and the Google Play logo are trademarks of Google Inc.

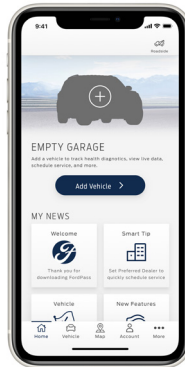


# How To Activate The FordPass™ App



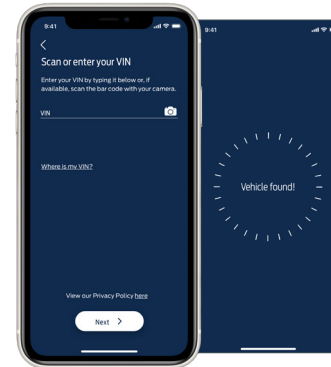
## STEP 1

Download FordPass from the App Store® or Google Play™ Store and follow the prompts to set up your account.



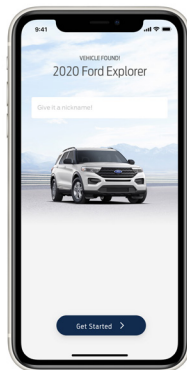
## STEP 2

Make sure your vehicle is turned off, then tap Add to add your vehicle.



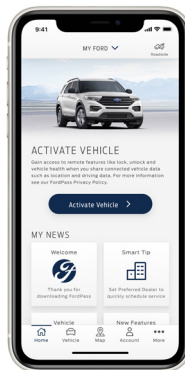
## STEP 3

Scan or type in your VIN.



## STEP 4

Name your vehicle.



## STEP 5

Tap Activate Vehicle.



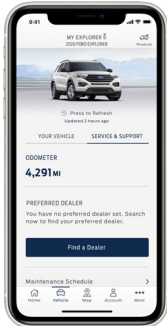
## STEP 6

Start your vehicle and tap Allow on the in-vehicle pop-up. If you're having trouble activating, FordPass Guides are here to help: (800)-392-3673.



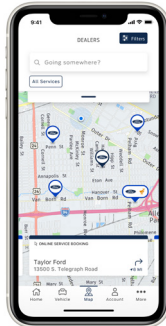
## How To Select a Preferred Dealer

### ACTIVATED VEHICLE



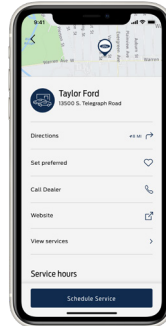
#### STEP 1

From the Home screen, tap Vehicle Details. Tap Service & Support, and under Preferred Dealer, tap Find a Dealer.



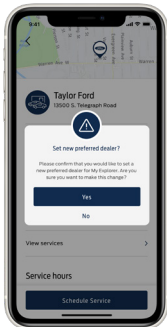
#### STEP 2

Search for a dealer or pick a nearby one from the map.



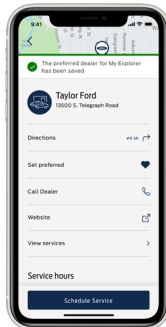
#### STEP 3

Under the dealer profile, tap the red heart next to Set Preferred.



#### STEP 4

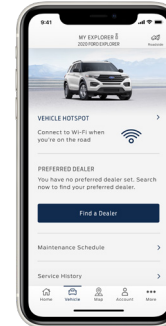
Confirm your selection.



#### STEP 5

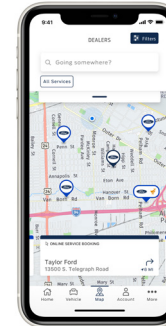
Your Preferred Dealer is now set.

### NON-ACTIVATED VEHICLE



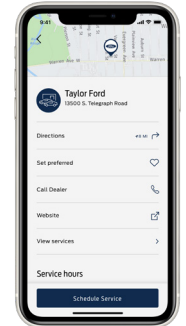
#### STEP 1

From the Home screen, tap Vehicle Details. Under Preferred Dealer, tap Find a Dealer.



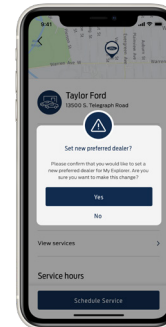
#### STEP 2

Search for a dealer or pick a nearby one from the map.



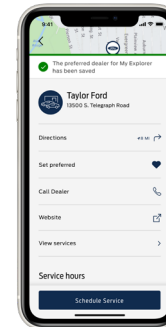
#### STEP 3

Under the dealer profile, tap the red heart next to Set Preferred.



#### STEP 4

Confirm your selection.



#### STEP 5

Your Preferred Dealer is now set.